

Lane County

Tax Distribution Detail

For June 16 - 30, 2019

Funds Distributed on July 12, 2019





To all Lane County Taxing Districts:

Below is a summary, and detailed documents, showing the amount paid to your district either by LGP deposit or by ACH on July 12, 2019 for taxes collected 6/16/19 through 6/30/19; along with Construction Excise Tax.

The summary sheets are in alphabetical order however you may notice we have combined information for those of you who collect for multiple districts.

To find your detailed Fund Revenue Distribution sheet(s), please do a search (**Ctrl+F**) for your specific identifying fund-code located to the left of your district name. If you need to search for multiple districts, utilize Adobe's prior screen navigation keyboard shortcut (**Alt + Left Arrow**) which acts as a browser "back" button.

These reports are also available on our website at https://lanecounty.org/cms/One.aspx?portalId=3585881&pageId=4082568.

If you have any questions please contact Andrew Bemiller at andrew.bemiller@co.lane.or.us or Crystal Nevins at crystal.nevins@co.lane.or.us.

^{*}Please note: Since early 2017, Lane County has posted all tax distribution reports online. Please note that Lane County will no longer be providing year end summary reports. All distribution information will be available at our website anytime. Please contact us if you need any assistance navigating to our website or obtaining your districts detailed information.



Fund-Code	District Name	Tax Distribution	CG UR Taxes	Construction Excise Tax	Total
45-4114	Alsea School District 7J	14.43	-	-	14.43
60-6004	Bailey Spencer Rural Fire Protection District	199.70	-	-	199.70
45-4052	Bethel School District 52	24,663.54	-	3,081.89	27,745.43
47-4521	Bethel School District 52 Bond	6,364.53	-	-	6,364.53
45-4090	Blachly School District	445.74	-	-	445.74
67-6705	Blue River Water District	31.68	-	-	31.68
50-5005	City of Coburg	990.43	-	-	990.43
50-5006	Coburg Urban Renewal	537.97	-	-	537.97
50-5010	City of Cottage Grove	6,754.78	0.51	-	6,755.29
50-5015	City of Creswell	1,443.58	-	-	1,443.58
50-5030	City of Eugene	175,734.97	-	-	175,734.97
50-5031	Eugene Urban Renewal Downtown	3,502.92	-	-	3,502.92
50-5033	Eugene Urban Renewal Riverfront	3,209.18	-	-	3,209.18
50-5035	City of Florence	3,956.45	-	-	3,956.45
50-5040	City of Junction City	3,785.88	-	-	3,785.88
50-5045	City of Lowell	208.51	-	-	208.51
50-5050	City of Oakridge	1,519.40	-	-	1,519.40
50-5055	City of Springfield	45,202.50	-	-	45,202.50
50-5057	Glenwood Urban Renewal Dist.	1,421.96	-	-	1,421.96
50-5056	Springfield Downtown UR	915.93	-	-	915.93
81-8101	Lane County Metropolitan WW Ser District	0.10	-	-	0.10
50-5060	City of Veneta	2,309.39	-	-	2,309.39
50-5065	City of Westfir	187.12	-	-	187.12
60-6008	Coburg Rural Fire Protection District Coburg RFPD - Bond	846.85 35.82	-	-	846.85 35.82
45-4040	Creswell School District 40	7,700.01	-	3,957.41	11,657.42
	Creswell Water Control District	1.29	-	3,937.41	1.29
67-6707			-	-	
45-4066	Crow-Applegate-Lorane School District 66	2,374.11	- 0.02	-	2,374.11
05-0000 45-4071	Lane Education Service District Lowell School District 71	10,714.88 1,918.28	0.02	5,131.72	10,714.90 7,050.00
45-4079	Marcola School District 79J	1,846.25	-	-	1,846.25
68-9010	Dearborn Island Water Control	8.41	-	-	8.41
60-6020	Dexter Rural Fire Protection District	506.45	-	-	506.45
74-0000	Dexter Sanitary Dist.	11.87	-	-	11.87
60-6028	Eugene Rural Fire Protection District	548.42	-	-	548.42
45-4004	Eugene School District 4J	164,643.69	-	-	164,643.69
69-6925	Fern Ridge Library District	935.00	-	-	935.00
45-4028	Fern Ridge School District 28J	9,428.36	-	8,463.96	17,892.32
68-6830	Fertile District Improvement	2.28	-	-	2.28
67-6710	Glenwood Water District	269.91	-	-	269.91
60-6032	Goshen Rural Fire Protection District	963.91	-	-	963.91
60-6048	Pleasant Hill Rural Fire Protection District	568.05	-	-	568.05
45-4155	Harrisburg School District 7	339.23	-	-	339.23
45-4055	Harrisburg School District/Wyatt	0.04	-	-	0.04
60-6034	Hazeldell Fire District	225.55	-	-	225.55
67-6715	Heceta Water District	18.90	-	-	18.90



Fund-Code	District Name	Tax Distribution	CG UR Taxes	Construction Excise Tax	Total
60-6036	Junction City Rural Fire Protection District	1,875.04	-	-	1,875.04
45-4069	Junction City School District 69	9,919.87	-	19,439.47	29,359.34
68-6835	Junction City Water Control District	386.07	-	-	386.07
68-6836	Junction City Water Control District-SPECIAL	54.60	-	-	54.60
60-6039	Lake Creek Rural Fire Protection District	170.72	-	-	170.72
48-4180	Lane Community College	40,704.42	0.07	-	40,704.49
24-1789	LANE COUNTY General Fund	62,286.91	0.12	-	62,287.03
24-1900	LANE COUNTY General Fund (Late file penalty)	481.08	-	-	481.08
290-170	Lane County Local Option	23,520.44	-	-	23,520.44
36-1706	Lane County General Obligation Bonds	54.64	-	-	54.64
<u>56-0001</u> <u>24-0109</u>	CAFR Interest Tier 1&2 Lane County Misc Fees	47,074.92 20,302.54	-	-	47,074.92 20,302.54
24-0109			-	-	
242-576	Lane County Ext Svc Local Option - OSU	633.09	-	-	633.09
60-6040	Lane Fire Authority	5,666.42	-	-	5,666.42
60-6030	Lane County Fire District #1	970.60	-	-	970.60
69-6950	Lane Library District	601.27	-	-	601.27
45-4143	Lincoln County School District 143	365.46	-	-	365.46
45-4165	Lincoln County School District 165	0.06	-	-	0.06
45-4170	Linn-Benton-Lincoln ESD	43.88	-	-	43.88
60-6042	Lorane Rural Fire Protection District	159.99	-	-	159.99
60-6044	Lowell Rural Fire Protection District	686.30	-	-	686.30
57-0000	Manufactured Structure Ombudsman Fee	69.69	-	-	69.69
60-6060	Mapleton Fire Department	156.06	-	-	156.06
45-4032	Mapleton School District 32	1,218.68	-	-	1,218.68
67-6725	Marcola Water District	16.91	-	-	16.91
60-6072	McKenzie Fire & Rescue	2,100.13	-	-	2,100.13
67-6727	McKenzie Palisades Water Supply Corp	9.10	-	-	9.10
45-4068	McKenzie School District 68	2,999.31	-	1,189.45	4,188.76
60-6045	Mohawk Valley Rural Fire Protection District	1,042.50	-	-	1,042.50
60-6046	Monroe Rural Fire Protection District	45.01	-	-	45.01
45-4102	Monroe School District 1J	120.43	-	1,710.58	1,831.01
64-0000	Noti Lighting	0.66	-	-	0.66
45-4076	Oakridge School District 76	2,294.65	-	-	2,294.65
55-0000	Oregon Dept. of Forestry	377.04	-	-	377.04
55-0001	Oregon Dept. of Forestry	436.04	-	-	436.04
55-0002	Oregon Dept. of Forestry	624.72	-	-	624.72
55-0003	Oregon Dept. of Forestry	811.18	-	-	811.18
45-4001	Pleasant Hill School District 1	6,331.58	-	-	6,331.58
75-0000	Port of Siuslaw	456.43	-	-	456.43
67-6735	Rainbow Water & Fire District	2,122.56	-	-	2,122.56
70-7010	River Road Park & Rec District	2,760.66	-	-	2,760.66
68-6845	River Road Water Control Subdistrict 1	19.08	-	-	19.08
67-6740	River Road Water District	1,439.89	-	-	1,439.89



	D	T Di-4-il	CC IID T	Construction	m
Fund-Code	District Name	Tax Distribution	CG UR Taxes	Excise Tax	Total
60-6052	Santa Clara Rural Fire Protection District	1,512.96	-	-	1,512.96
67-6900	Shangri La Water District	77.16	-	-	77.16
69-6975	Siuslaw Public Library District	1,401.84	-	-	1,401.84
60-6056	Siuslaw Rural Fire Protection District	2,785.90	-	-	2,785.90
45-4097	Siuslaw School District 97J	14,983.00	-	28,482.24	43,465.24
60-6065	South Lane Co. Fire & Rescue	5,028.35	0.09	-	5,028.44
60-6064	South Lane Co. Fire Protection District	1.06	-	-	1.06
60-6012	South Lane Co. Fire & Rescue(Creswell RFPD)	0.86	-	-	0.86
45-4045	South Lane School District 45J	14,584.45	0.56	11,647.25	26,232.26
45-4019	Springfield School District 19	49,146.20	-	-	49,146.20
60-6068	Swisshome Deadwood Rural Fire Protection District	85.27	-	-	85.27
60-6075	Upper McKenzie Rural Fire Protection District	341.31	-	-	341.31
50-5043	Urban Renewal-City of Florence	676.98	-	-	676.98
50-5061	Veneta Urban Renewal Agency	1,037.72	-	-	1,037.72
65-0000	Western Lane Ambulance District	2,192.46	-	-	2,192.46
60-6080	Willakenzie Rural Fire Protection District	823.26	-	-	823.26
70-7020	Willamalane Park & Rec District	16,365.09	-	-	16,365.09
60-6084	Zumwalt Rural Fire Protection District	460.98	-	-	460.98
Total Total Sched	uled Tax Distribution (Report Total):	840,223.73	1.37	83,103.97	923,329.07 923,329.07

Amount to be Distributed	Current Pay Period		\$	1.37
	No Row River Urbar	n Renewal		
City of Cottage Grove Urba	n Renewal Distribution			
		Percent of		Amount
Taxing District		Total		Distributed
Lane County	24-1789	7.7604103%	\$	0.11
Lane County Bond	24-1769	0.9488338%		0.01
City of Cottage Grove	50-5010	37.6645500%		0.51
Lane Community College	49 4490	3.7800708%	·	0.05
LCC Bond	48-4180	1.5868848%		0.02
Lane ESD	05-0000	1.3628038%		0.02
South Lane School Dist.	4E 404E	29.0218586%	'	0.40
South Lane SD Bond	45-4045	11.5642936%		0.16
South Lane RFPD	60-6065	6.3102943%		0.09
			\$	1.37
Any amount collected for the	Row River Urban Renewal	that pertains to	your district	
Has been added to the Fund	Revenue Distribution for yo	our LGP or Bank	Deposit Tota	l.



Lane County Department of Land Management

From 1/1/2019 thru 6/30/2019

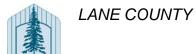
Printed: 7/8/19

CET Financial Summary

School District	<u>\$ Paid to</u> School District	\$ Retained by County
Bethel	\$3,081.89	\$128.41
Creswell	\$3,957.41	\$164.89
Fern Ridge	\$8,463.96	\$352.68
Junction City	\$19,439.47	\$809.99
Lowell	\$5,131.72	\$213.83
McKenzie	\$1,189.45	\$49.55
Monroe	\$1,710.58	\$71.27
Oakridge	\$0.00	\$0.00
Siuslaw	\$28,482.24	\$1,186.76
South Lane	\$11,647.25	\$485.29
Total	\$83,103.97	\$3,462.67



Fund	Account	Description	Year	Period Revenue
UNTY				
24-1789	LANE COUNTY			
	24-1789-27101	Revenue	2018	\$35,415.28
			2017	\$7,568.48
			2016	\$6,368.77
				\$5,926.91
				(\$18.32)
				\$76.33
				\$81.70
				\$70.98
				\$31.74
				\$23.74
				\$1.50
				\$2.61
				\$27.82
	0.4.4700.07400	Internal December		\$0.34
	24-1789-27102	Interest Revenue		\$1,360.41
				\$1,206.79
				\$1,673.44
				\$2,289.36
				(\$1.15)
				\$48.95 \$50.61
				\$59.61 \$50.78
				\$59.78 \$30.63
				\$24.78
				\$1.89
				\$3.88
				\$51.74
				\$0.88
	24-1789-27103	Refund Interest Revenue		(\$101.96)
				\$62,286.91
24-1900	LATE FILING PENALTIES		runa rotai.	φ02,200.91
		Revenue	2018	\$287.01
				\$53.76
				\$47.61
				\$41.02
				(\$0.12)
				\$0.55
			2012	\$0.60
			2011	\$0.60
			2010	\$0.28
			2010	
			2009	\$0.22
			2009	\$0.22
			2009 2007	\$0.22 \$0.01
	24-1900-27102	Interest Revenue	2009 2007 2005 2002 2018	\$0.22 \$0.01 \$0.02 \$0.17 \$11.02
	24-1900-27102	Interest Revenue	2009 2007 2005 2002 2018 2017	\$0.22 \$0.01 \$0.02 \$0.17 \$11.02 \$8.57
	24-1900-27102	Interest Revenue	2009 2007 2005 2002 2018 2017 2016	\$0.22 \$0.01 \$0.02 \$0.17 \$11.02 \$8.57 \$12.53
	24-1900-27102	Interest Revenue	2009 2007 2005 2002 2018 2017 2016 2015	\$0.22 \$0.01 \$0.02 \$0.17 \$11.02 \$8.57 \$12.53 \$15.85
	24-1900-27102	Interest Revenue	2009 2007 2005 2002 2018 2017 2016 2015 2014	\$0.22 \$0.01 \$0.02 \$0.17 \$11.02 \$8.57 \$12.53 \$15.85 (\$0.01)
	24-1900-27102	Interest Revenue	2009 2007 2005 2002 2018 2017 2016 2015	\$0.22 \$0.01 \$0.02 \$0.17 \$11.02 \$8.57 \$12.53 \$15.85
•	UNTY 24-1789	UNTY 24-1789 LANE COUNTY	24-1789 LANE COUNTY 24-1789-27101 Revenue 24-1789-27102 Interest Revenue 24-1789-27103 Refund Interest Revenue	UNITY 24-1789 LANE COUNTY 24-1789-27101 Revenue 2018 2015 2014 2015 2014 2013 2012 2011 2010 2009 2007 2005 2002 1996 24-1789-27102 Interest Revenue 2018 2017 2016 2019 2017 2016 2019 2017 2016 2015 2014 2013 2012 2011 2010 2009 2007 2005 2002 2007 2005 2002 2007 2005 2002 2007 2005 2002 2007 2005 2002 2007 2005 2007 2005 2007 2005 2007 2005 2007 2005 2007 2005 2007 2005 2007 2005 2007 2006 2017 2017 2016 2017 2016 2017 2017 2016 2017 2017 2016 2017 2017 2016 2017 2017 2016 2017 2017 2016 2017 2017 2018 2017 2018 2017 2018 2017 2018 2017 2018 2017 2018 2017 2018 2017 2018 2017 2018 2017 2018 2017 2018 2017 2018 2017 2018 2017 2018 2017 2018 2017 2018 2017 2018 2018 2017 2018 2017 2018 2018 2018 2018 2018 2018 2018 2018



District	Fund	Account	Description	Year	Period Revenue
		24-1900-27102	Interest Revenue	2011	\$0.51
				2010	\$0.27
				2009	\$0.23
				2007	\$0.02
				2005	\$0.03
				2002	\$0.32
		24-1900-27103	Refund Interest Revenue	2019	(\$0.76)
				Fund Total:	\$481.08
	242-57	66015 LANE COUNTY EXT SVC	LOCAL OPTION		
		242-5766015-27101	Revenue	2018	\$418.74
				2017	\$89.67
				2016	\$75.32
		242-5766015-27102	Interest Revenue	2018	\$16.08
				2017	\$14.30
				2016	\$19.79
		242-5766015-27103	Refund Interest Revenue	2019	(\$0.81)
				Fund Total:	\$633.09
	290-17	06 LANE COUNTY LOCAL OPT	ON		
		290-1706-27101	Revenue	2018	\$14,377.60
				2017	\$2,271.41
				2016	\$1,908.20
				2015	\$2,555.93
				2014	(\$7.87)
				2013	\$32.49
		290-1706-27102	Interest Revenue	2018	\$552.27
				2017	\$362.19
				2016	\$501.39
				2015	\$987.26
				2014	(\$0.49)
				2013	\$20.83
		290-1706-27103	Refund Interest Revenue	2019	(\$40.77)
				Fund Total:	\$23,520.44
	36-170	6 LANE COUNTY - BOND			* -,-
		36-1706-27101	Revenue	2014	(\$1.50)
				2013	\$6.46
				2012	\$7.13
				2011	\$6.38
				2010	\$2.79
				2009	\$2.19
				2007	\$0.15
				2005	\$0.26
				2003	\$3.65
		00.4700.07400	Internal December	1996	\$0.06
		36-1706-27102	Interest Revenue	2014	(\$0.10)
				2013	\$4.14
				2012	\$5.20
				2011	\$5.37
				2010	\$2.70
				2009	\$2.28
				2007	\$0.18
				2005	\$0.39



District	Fund	Account	Description		Year	Period Revenue
		36-1706-27102	Interest Revenue		1996	\$0.16
		36-1706-27103	Refund Interest Revenue		2019	(\$0.03)
				Fund	d Total:	\$54.64
				Distric	t Total:	\$86,976.16
				Totals by Year:	2019	(\$144.33)
					2018	\$52,438.41
					2017	\$11,575.17
					2016	\$10,607.05
					2015	\$11,816.33
					2014	(\$29.56)
					2013	\$190.09
					2012	\$154.67
					2011	\$143.62
					2010	\$68.41
					2009	\$53.44
					2007	\$3.75
					2005	\$7.19
					2002	\$90.48

\$1.44

1996



Fund Revenue Distribution For Period

From 06-16-2019 To 06-30-2019

District	Fund	Account	Description		Year	Period Revenue
LANE CO	YTNUC	- MISCELLANEOUS REVENUE				
	01-900	0 PREPAYMENTS				
		01-9000-27101-011	Prepay Suspense		2019	\$370.00
		01-9000-27101-023	Prepay Manufactured Structure		2019	\$344.77
		01-9000-27101-033	Prepay Clerical Error		2019	\$15,120.55
				Fund	Total:	\$15,835.32
	1001	REFUNDS & OVER/SHORT				, ,,,,,,,,
		01-0000-11002	Over and Short		2019	\$27.02
		01-0000-27105	Refund		2019	\$1,970.39
				Fund	Total:	\$1,997.41
	24-000	0 LC - REVENUE		Fullu	i Otai.	\$1,997.41
	24-000	24-0000-27101	Revenue		2018	\$60.00
		24 0000 27 101	Revende		2017	\$111.07
					2016	\$40.00
					2015	\$2.30
					2014	(\$15.45)
					2011	\$5.29
					2010	\$20.00
		24-2710450-46652	Warrant Recording Fee Revenue		2018	\$96.00
		24 27 10400 40002	Wallant Recording Fee Revende		2017	\$177.72
					2016	\$64.00
					2015	\$3.68
					2011	\$8.47
					2010	\$32.00
		24-2710460-46652	HCSD Recording Fee Revenue		2016	\$42.00
		21211010010002	Trees reseraing reservoires		2015	\$2.41
					2011	\$4.24
					2010	\$16.00
					-	
				Fund	Total:	\$669.73
	24-010					
		24-0109-43350-020	Late Filing Fees		2019	\$900.08
		24-0109-44450-020	Public Information(PTM)		2019	\$375.00
		24-0109-46684-020	AT Application Fee		2019	\$350.00
		24-0109-48985-040	Bank Return Item Fee		2018	\$105.00
					2016	\$70.00
				Fund	Total:	\$1,800.08
				District	Total:	\$20,302.54
				Totals by Year:	2019	\$19,457.81
					2018	\$261.00
					2017	\$288.79
					2016	\$216.00
					2015	\$8.39
					2014	(\$15.45)
					2011	\$18.00
					2010	\$68.00

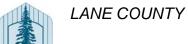


Run: 7/3/2019 3:53:04 PM

Fund Revenue Distribution For Period

From 06-16-2019 To 06-30-2019

District	Fund	Account	Description	Yea	r Period Revenue
STATE (OF OREG	ON			
	56-0000	CAFR INTEREST TIER 1			
		56-0000-27102	Interest Revenue	201	
				201	
				201	
				201	
				201	
				201	
				201	
				201	
				201	
				200	
				200	
				200	
				200	
				199	6 \$3.94
	EC 0004	CAFD INTEREST TIER 2		Fund Total	al: \$34,661.10
	56-0001	CAFR INTEREST TIER 2 56-0001-27102	Interest Persons	004	0
		56-0001-27102	Interest Revenue	201	
				201	
				201	
				201	
				201 201	
				201	
				201	
				201	
				200	
				200	
				200	
				200	
				199	
				Fund Tota	
				District Total	
				Totals by Year: 201	8 \$9,567.00
				201	
				201	
				201	
				201	
				201	
				201	
				201	
				201	
				200	
				200	
				200	
				200	
				199	6 \$5.36



So-5005 CITY OF COBURG So-5005-27101 Revenue 2018 \$598.3	ue
So-5005-27101 Revenue 2018 \$598.8 \$2017 \$121.5 \$2016 \$1002.2 \$12.1 \$2015 \$93.0 \$2017 \$121.5 \$2015 \$93.0 \$2014 \$60.0 \$2015 \$2013 \$11.5 \$2012 \$12.1 \$12.1 \$2012 \$12.1 \$12.1 \$2010 \$20.0 \$2007 \$20.0 \$2007 \$20.0 \$2007 \$20.0 \$2007 \$20.0 \$2005 \$20.0 \$2005 \$20.0 \$2005 \$20.0 \$2007 \$20.0	
2017 \$121.5	
2016 \$102.2 2015 \$93.4 \$93.4 \$2014 \$90.2 \$1.2 \$2013 \$1.4 \$1.2 \$1.2 \$2014 \$1.2 \$1.2 \$2014 \$1.2 \$2015 \$2.3 \$2.2	.92
2015 \$93.6 \$93.6 \$93.6 \$93.6 \$2014 \$(\$0.2) \$1.2 \$2012 \$1.2 \$2011 \$1.1 \$2010 \$0.3 \$2009 \$0.3 \$2007 \$2005 \$2007 \$2005 \$2007 \$2005 \$2007	.51
2014 (\$0.2) 2012 \$1.2) 2011 \$1.2) 2011 \$1.2) 2010 \$0.4) 2009 \$0.3] 2007 \$0.4) 2005 \$0.4] 2005 \$0.4] 2005 \$0.4] 2007 \$0.4] 2008 \$14.4] 2017 \$12.4] 2016 \$17.4] 2016 \$17.4] 2016 \$17.4] 2016 \$17.4] 2017 \$12.4] 2018 \$14.4] 2019 \$0.4] 2010 \$0.4] 2011 \$0.4] 2012 \$0.4] 2013 \$0.4] 2014 \$0.4] 2015 \$2.24 2014 \$0.4] 2015 \$2.24 2016 \$1.4] 2017 \$0.4] 2018 \$1.4] 2019 \$0.4] 2019 \$0.4] 2000 \$0.4] 2000 \$0.4] 2000 \$0.4] 2000 \$0.4] 2000 \$0.4] 2000 \$0.4] 2000 \$0.4] 2000 \$0.4] 2000 \$0.4] 2001 \$0.4] 2002 \$0.4] 2005 \$0.4] 2006 \$0.4] 2007 \$0.4] 2008 \$0.4] 2009 \$0.4]	.28
\$1.0 2012 \$1.1 2011 \$1.1 2010 \$0.1 2009 \$0.3 2009 \$0.3 2007 \$0.0 2005 \$0.0 2005 \$0.0 2002 \$0.0 50-5005-27102 Interest Revenue 2018 \$14.3 2016 \$17.4 2016 \$17.4 2016 \$17.4 2016 \$17.4 2016 \$17.4 2016 \$17.4 2017 \$12.4 2018 \$0.0 2009 \$0.0 2007 \$0.0 2009 \$0.0 2010 \$0.0 2011 \$0.0 2011 \$0.0 2011 \$0.0 2011 \$0.0 2011 \$0.0 2010 \$0.0 2009 \$0.0 2007 \$0.0 2007 \$0.0 2007 \$0.0 2007 \$0.0 2007 \$0.0 2009 \$0.0 2007 \$0.0 2009 \$0.0 20	.66
2012 \$1.2 2011 \$1.2 2010 \$0.3 2009 \$0.3 2007 \$0.0 2005 \$0.0 2005 \$0.0 2005 \$0.0 2005 \$0.0 2005 \$0.0 2005 \$0.0 2005 \$0.0 2005 \$0.0 2005 \$0.0 2005 \$0.0 2005 \$0.0 2005 \$0.0 2005 \$0.0 2006 \$17.4 \$0.0	
S1. S1. S2.	
2010 \$0.5	
\$0.5005 \$0.0 \$0.0 \$0.0 \$0.0 \$0.0 \$0.0 \$0	
2007 \$0.0	
\$0.5005-27102 Interest Revenue 2018 \$14.9 \$14.9 \$12.4 \$14.9 \$12.4 \$14.9	
\$0.505-27102 Interest Revenue 2018 \$14.5 \$	
Interest Revenue 2018 \$14.5 \$12.5 \$2016 \$17.4 \$12.5 \$2016 \$17.4 \$2015 \$23.4 \$2015 \$2005 \$2	
2017 \$12.5	
2016 \$17.4 \$20.5 \$23.4 \$20.5 \$23.4 \$20.5 \$23.4 \$20.5 \$23.4 \$20.5	
2015 \$23.4 (\$0.0 2014 (\$0.0 2013 \$0.4 2013 \$0.4 2012 \$0.5 2012 \$0.5 2011 \$0.6 2010 \$0.5 2009 \$0.0 2007 \$0.0 2005 \$0.0 2002 \$0.5 2002 \$0.5 2002 \$0.5 2002 \$0.5 \$0.0 2005 \$0.0	
2014 (\$0.0	
2013 \$0.4 2012 \$0.5 2011 \$0.6 2010 \$0.5 2009 \$0.2 2007 \$0.6 2005 \$0.6 2002 \$0.6 2002 \$0.6 1996 \$0.6 50-5005-27103 Refund Interest Revenue 2019 (\$1.6 Fund Total: \$990.4 Totals by Year: 2019 (\$1.6	
2012 \$0.5 \$0.6	
2011 \$0.6	
2010 \$0.0	
2009 \$0.2 2007 \$0.6 2005 \$0.6 2005 \$0.6 2002 \$0.5 2002 \$0.5 2002 \$0.6 2002 \$0.6	
2007 \$0.0	
2005 \$0.0	
2002 \$0.5 \$0.6	
1996 \$0.0 50-5005-27103 Refund Interest Revenue 2019 (\$1.6 \$1.6	
So-5005-27103 Refund Interest Revenue 2019 (\$1.60 \$1.60 \$990.40 \$1.60 \$990.40 \$1.60 \$1.60 \$990.40 \$1.6	
District Total: \$990.4 \$990.4 \$990.4 \$1.6 \$1	
Totals by Year: 2019 (\$1.6	.43
	.43
	.68)
2018 \$613.8	.84
2017 \$134.0	.08
2016 \$119.7	.71
2015 \$117.	
2014 (\$0.2	.25)
2013 \$1.4	.47
2012 \$1.6	.83
2011 \$1.7	
2010 \$0.8	
2009 \$0.6	
2007 \$0.0	
2005 \$0.0	
2002 \$1.0	
1996 \$0.0	



Run: 7/3/2019 3:53:04 PM

Fund Revenue Distribution For Period

From 06-16-2019 To 06-30-2019

District Fund	d Account	Description	Yea	ar Period Revenue
CITY OF COTT	TAGE GROVE			
50-50	010 CITY OF COTTAGE GROVE			
	50-5010-27101	Revenue	201	
			201	
			201	
			201	
			201	
			201	
			201	
			201	
			201	
			200	
			200	
			200	
			200	
			199	
	50-5010-27102	Interest Revenue	201	
			201	
			201	
			201	
			201	
			201	
			201	
			201	
			201	
			200	
			200	
			200	
			200	
	50 5040 07400	Defend leterant Davis	199	
	50-5010-27103	Refund Interest Revenue	201	9 (\$11.50)
			Fund Tot	al: \$6,754.78
			District Tot	al: \$6,754.78
			Totals by Year: 201	9 (\$11.50)
			201	
			201	
			201	
			201	
			201	
			201	
			l l	
			201	
			201	
			201	
			200	
			200	
			200	
			200	
			199	96 \$0.13



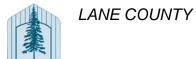
District	Fund	Account	Description		Year	Period Revenue
CITY OF	CRESW	ELL				
	50-5015	CITY OF CRESWELL				
		50-5015-27101	Revenue		2018	\$860.06
					2017	\$181.03
					2016	\$152.20
					2015	\$140.67
					2014	(\$0.44)
					2013	\$1.82
					2012	\$1.96
					2011	\$1.68
					2010	\$0.74
					2009	\$0.53
					2007	\$0.03
					2005	\$0.05
					2002	\$0.42
		50-5015-27102	Interest Revenue		2018	\$21.43
					2017	\$18.70
					2016	\$25.93
					2015	\$35.22
					2014	(\$0.02)
					2013	\$0.76
					2012	\$0.92
					2011	\$0.92
					2010	\$0.47
					2009	\$0.36
					2007	\$0.03
					2005	\$0.05
					2002	\$0.51
		50 5045 07400	5 (11 () 5		1996	\$0.01
		50-5015-27103	Refund Interest Revenue		2019	(\$2.46)
				Fund	Total:	\$1,443.58
				District	Total:	\$1,443.58
				Totals by Year:	2019	(\$2.46)
					2018	\$881.49
					2017	\$199.73
					2016	\$178.13
					2015	\$175.89
					2014	(\$0.46)
					2013	\$2.58
					2012	\$2.88
					2011	\$2.60
					2010	\$1.21
					2009	\$0.89
					2007	\$0.06
					2007	\$0.10
					2002	\$0.10
					1996	\$0.93
					1990	φυ.υΊ



District	Fund	Account	Description	Y	/ear	Period Revenue
CITY OF	EUGENE	.				
	50-5030	CITY OF EUGENE				
		50-5030-27101	Revenue	2	2018	\$104,870.71
				2	2017	\$21,874.63
					2016	\$18,488.10
					2015	\$17,102.39
					2014	(\$52.51)
					2013	\$219.65
					2012	\$234.69
					2011	\$203.76
					2010	\$94.53
					2009	\$71.95
					2007	\$4.31
					2005	\$8.48
					2002	\$81.28
					996	\$0.93
		50-5030-27102	Interest Revenue		2018	\$2,610.82
					2017	\$2,260.47
					2016	\$3,148.32
					2015	\$4,281.15
					2014	(\$2.13)
					2013	\$91.27
					2012	\$110.95
					2011	\$111.16
					2010	\$59.07 \$49.64
					2009	\$48.61
					2007	\$3.47
					2005	\$8.12 \$97.91
					2002 1996	\$97.91 \$1.44
		50-5030-27103	Refund Interest Revenue		2019	(\$298.56)
				Fund T	-	\$175,734.97
				District T	otal:	\$175,734.97
				Totals by Year: 2	2019	(\$298.56)
					2018	\$107,481.53
					2017	\$24,135.10
					2016	\$21,636.42
					2015	\$21,383.54
					2014	(\$54.64)
					2013	\$310.92
					2012	\$345.64
					2012	\$314.92
						\$14.92 \$153.60
					2010	
					2009	\$120.56
					2007	\$7.78
					2005	\$16.60
					2002	\$179.19
				1	996	\$2.37



District	Fund	Account	Description		Year	Period Revenue
CITY OF	FLOREN	ICE				
	50-5035	CITY OF FLORENCE				
		50-5035-27101	Revenue		2018	\$2,322.29
					2017	\$500.72
					2016	\$425.22
					2015	\$398.80
					2014	(\$1.32)
					2013	\$5.75
					2012	\$5.44
					2011	\$4.79
					2010	\$2.45
					2009	\$1.79
					2007	\$0.12
					2005	\$0.19
					2002	\$2.06
					1996	\$0.03
		50-5035-27102	Interest Revenue		2018	\$57.81
					2017	\$51.76
					2016	\$72.42
					2015	\$99.84
					2014	(\$0.05)
					2013	\$2.39
					2012	\$2.57
					2011	\$2.62
					2010	\$1.52
					2009	\$1.22
					2007	\$0.09
					2005	\$0.19
					2002	\$2.48
					1996	\$0.04
		50-5035-27103	Refund Interest Revenue		2019	(\$6.78)
				Fund	Total:	\$3,956.45
				District	Total:	\$3,956.45
				Totals by Year:	2019	(\$6.78)
					2018	\$2,380.10
					2017	\$552.48
					2016	\$497.64
					2015	\$498.64
					2014	(\$1.37)
					2013	\$8.14
					2012	\$8.01
					2012	\$7.41
					2010	\$3.97
					2009	\$3.01
					2007	\$0.21
					2005	\$0.38
					2002	\$4.54
					1996	\$0.07




District	Fund	Account	Description	Year	Period Revenue
CITY OF	JUNCTI	ON CITY			
	50-5040	CITY OF JUNCTION CITY			
		50-5040-27101	Revenue	2018	\$2,268.13
				2017	\$471.96
				2016	\$394.62
				2015	\$365.29
				2014	(\$1.12)
				2013	\$4.65
				2012	\$4.97
				2011	\$4.25
				2010	\$1.88
				2009	\$1.37
				2007	\$0.08
				2005	\$0.14
				2002	\$1.48
				1996	\$0.02
		50-5040-27102	Interest Revenue	2018	\$56.47
				2017	\$48.77
				2016	\$67.21
				2015	\$91.45
				2014	(\$0.04)
				2013	\$1.93
				2012	\$2.35
				2011	\$2.32
				2010	\$1.18
				2009	\$0.93
				2007	\$0.07
				2005	\$0.13
				2002	\$1.78
				1996	\$0.03
		50-5040-27103	Refund Interest Revenue	2019	(\$6.42)
				Fund Total:	\$3,785.88
				District Total:	\$3,785.88
				Totals by Year: 2019	(\$6.42)
				2018	\$2,324.60
				2017	\$520.73
				2016	\$461.83
				2015	\$456.74
				2014	(\$1.16)
				2013	\$6.58
				2012	\$7.32
				2012	\$6.57
				2010	\$3.06
				2009	\$2.30
				2007	\$0.15
				2005	\$0.27
				2002	\$3.26
				1996	\$0.05



LANE COUNTY

District	Fund	Account	Description	Year	Period Revenue
CITY OF	LOWEL	 L			
	50-5045				
		50-5045-27101	Revenue	2018	\$122.62
				2017	\$26.45
				2016	\$22.44
				2015	\$20.89
				2014	(\$0.07)
				2013	\$0.27
				2012	\$0.29
				2011	\$0.25
				2010	\$0.11
				2009	\$0.07
				2005	\$0.01
				2002	\$0.08
		50-5045-27102	Interest Revenue	2018	\$3.05
				2017	\$2.73
				2016	\$3.83
				2015 2013	\$5.22 \$0.11
				2013	\$0.11 \$0.14
				2012	\$0.14 \$0.14
				2010	\$0.07
				2009	\$0.06
				2005	\$0.01
				2002	\$0.10
		50-5045-27103	Refund Interest Revenue	2019	(\$0.36)
				Fund Total:	\$208.51
				District Total:	\$208.51
				Totals by Year: 2019	(\$0.36)
				2018	\$125.67
				2017	\$29.18
				2016	\$26.27
				2015	\$26.11
				2014	(\$0.07)
				2013	\$0.38
				2012	\$0.43
				2011	\$0.39
				2010	\$0.18
				2009	\$0.13
				2005	\$0.02
				2002	\$0.18



District	Fund	Account	Description		Year	Period Revenue
CITY OF	OAKRID	GE				
	50-5050	CITY OF OAKRIDGE				
		50-5050-27101	Revenue		2018	\$894.78
					2017	\$192.16
					2016	\$162.21
					2015	\$151.37
					2014	(\$0.51)
					2013	\$2.14
					2012	\$2.32
					2011	\$2.04
					2010	\$0.93
					2009	\$0.68
					2007	\$0.04
					2005	\$0.07
					2002	\$0.84
					1996	\$0.01
		50-5050-27102	Interest Revenue		2018	\$22.28
					2017	\$19.86
					2016	\$27.62
					2015	\$37.90
					2014	(\$0.02)
					2013	\$0.88
					2012	\$1.09
					2011	\$1.12
					2010	\$0.58
					2009	\$0.46
					2007	\$0.03
					2005	\$0.07
					2002	\$1.01
					1996	\$0.02
		50-5050-27103	Refund Interest Revenue		2019	(\$2.58)
				Fund	Total:	\$1,519.40
				District	Total:	\$1,519.40
				Totals by Year:	2019	(\$2.58)
					2018	\$917.06
					2017	\$212.02
					2016	\$189.83
					2015	\$189.27
					2014	(\$0.53)
					2013	\$3.02
					2012	\$3.41
					2012	\$3.41
					2010	\$1.51
						l l
					2009	\$1.14
					2007	\$0.07
					2005	\$0.14
					2002	\$1.85
					1996	\$0.03



District	Fund	Account	Description		Year	Period Revenue
CITY OF	SPRING	FIELD				
	50-5055	CITY OF SPRINGFIELD				
		50-5055-27101	Revenue		2018	\$26,733.37
					2017	\$5,636.81
					2016	\$4,848.00
					2015	\$4,492.10
					2014	(\$14.95)
					2013	\$61.67
					2012	\$65.82
					2011	\$57.05
					2010	\$25.47
					2009	\$19.20
					2007	\$1.06
					2005	\$1.76
					2002	\$15.66
					1996	\$0.20
		50-5055-27102	Interest Revenue		2018	\$665.55
					2017	\$582.51
					2016	\$825.59
					2015	\$1,124.54
					2014	(\$0.61)
					2013	\$25.62
					2012	\$31.13
					2011	\$31.14
					2010	\$15.93
					2009	\$12.99
					2007	\$0.86
					2005	\$1.70
					2002	\$18.88
					1996	\$0.33
		50-5055-27103	Refund Interest Revenue		2019	(\$76.88)
				Fund	Total:	\$45,202.50
				District	Total:	\$45,202.50
				Totals by Year:	2019	(\$76.88)
				-	2018	\$27,398.92
					2017	\$6,219.32
					2016	\$5,673.59
					2015	\$5,616.64
					2014	(\$15.56)
					2013	\$87.29
					2012	\$96.95
					2011	\$88.19
					2010	\$41.40
					2009	\$32.19
					2007	\$1.92
					2005	\$3.46
					2002	\$34.54
					1996	\$0.53



District	Fund	Account	Description		Year	Period Revenue
CITY OF	VENETA					
	50-5060	CITY OF VENETA				
		50-5060-27101	Revenue		2018	\$1,363.22
					2017	\$296.37
					2016	\$244.60
					2015	\$227.88
					2014	(\$0.70)
					2013	\$2.89
					2012	\$3.27
					2011	\$2.88
					2010	\$1.26
					2009	\$0.87
					2007	\$0.05
					2005	\$0.08
					2002	\$0.70
					1996	\$0.01
		50-5060-27102	Interest Revenue		2018	\$33.93
					2017	\$30.63
					2016	\$41.65
					2015	\$57.05
					2014	(\$0.02)
					2013	\$1.20
					2012	\$1.55
					2011	\$1.57
					2010	\$0.79
					2009	\$0.59
					2007	\$0.04
					2005	\$0.08
					2002	\$0.85
					1996	\$0.02
		50-5060-27103	Refund Interest Revenue		2019	(\$3.92)
				Fund	Total:	\$2,309.39
				District	Total:	\$2,309.39
				Totals by Year:	2019	(\$3.92)
				•	2018	\$1,397.15
					2017	\$327.00
					2016	\$286.25
					2015	\$284.93
					2014	(\$0.72)
					2013	\$4.09
					2012	\$4.82
					2012	\$4.45
					2010	\$2.05
						l l
					2009	\$1.46
					2007	\$0.09
					2005	\$0.16
					2002	\$1.55
					1996	\$0.03



LANE COUNTY

District	Fund	Account	Description	Year	Period Revenue
CITY OF	WESTF	IR			
	50-506	CITY OF WESTFIR			
		50-5065-27101	Revenue	2018	\$108.42
				2017	\$23.54
				2016	\$20.82
				2015	\$19.59
				2014	(\$0.05)
				2013	\$0.25
				2012	\$0.25
				2011	\$0.22
				2010	\$0.09
				2009	\$0.07
				2005	\$0.01
				2002	\$0.09
		50-5065-27102	Interest Revenue	2018	\$2.70
				2017	\$2.42
				2016	\$3.55
				2015	\$4.90
				2013	\$0.10
				2012	\$0.12
				2011	\$0.12
				2010	\$0.06
				2009	\$0.05
				2005	\$0.01
		50 5005 07400	Defend laterant Demand	2002	\$0.11
		50-5065-27103	Refund Interest Revenue	2019	(\$0.32)
				Fund Total:	\$187.12
				District Total:	\$187.12
				Totals by Year: 2019	(\$0.32)
				2018	\$111.12
				2017	\$25.96
				2016	\$24.37
				2015	\$24.49
				2014	(\$0.05)
				2013	\$0.35
				2012	\$0.37
				2011	\$0.34
				2010	\$0.15
				2009	\$0.12
				2009	\$0.02
				2002	\$0.20



Run: 7/3/2019 3:53:04 PM

LANE COUNTY

evenue
118.84
\$25.25
\$21.04
\$19.33
(\$0.05)
\$0.26
\$0.27
\$0.22
\$0.09
\$0.07
\$0.01
\$0.09
\$2.97
\$2.60
\$3.61
\$4.85
\$0.10
\$0.13
\$0.12
\$0.06
\$0.05
\$0.01
\$0.11
(\$0.33)
199.70
199.70
(\$0.33)
121.81
\$27.85
\$24.65
\$24.18
(\$0.05)
\$0.36
\$0.40
\$0.34
\$0.15
\$0.12
\$0.02
\$0.02



District Fund	Account	Description	Year	Period Revenue
COBURG RURA	L FIRE PROTECTION DISTRICT			
60-600	8 COBURG RFPD			
	60-6008-27101	Revenue	2018	\$536.95
			2017	\$95.66
			2016	\$80.16
			2015	\$74.12
			2014	(\$0.22)
			2013	\$0.88
			2012	\$1.02
			2011	\$0.88
			2010	\$0.41
			2009	\$0.30
			2007	\$0.02
			2005	\$0.03
			2002	\$0.35
	60-6008-27102	Interest Revenue	2018	\$13.36
			2017	\$9.88
			2016	\$13.65
			2015	\$18.56
			2014	\$0.00
			2013	\$0.36
			2012	\$0.48
			2011	\$0.48
			2010	\$0.26
			2009	\$0.20
			2007	\$0.02
			2005	\$0.03
			2002	\$0.42
	00 0000 07400	B (11)	1996	\$0.01
	60-6008-27103	Refund Interest Revenue	2019	(\$1.42)
CO COO	a conunc nenn noun		Fund Total:	\$846.85
62-600		D	22.47	0.10.00
	62-6008-27101	Revenue	2017	\$12.20
			2016	\$9.12
			2015	\$8.63
			2014	(\$0.04)
			2013	\$0.14 \$0.10
			2012	\$0.19 \$0.17
			2011	\$0.17
			2010 2009	\$0.08 \$0.07
			2009	\$0.07
	62-6008-27102	Interest Revenue	2003	\$1.26
	02-0008-27102	interest Revenue	2016	\$1.25 \$1.55
			2015 2013	\$2.17 \$0.06
			2013	\$0.09
			2012	\$0.09 \$0.09
			2010	\$0.09 \$0.05
			2009	\$0.05
			2009	\$0.03
	62-6008-27103	Refund Interest Revenue	2019	(\$0.08)
	52 5555 E. 155	. torana morest novembe		
			Fund Total:	\$35.82



LANE COUNTY

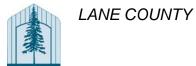
Fund Revenue Distribution For Period From 06-16-2019 To 06-30-2019

District Fund Account Description Year **Period Revenue** \$882.67 **District Total:** 2019 Totals by Year: (\$1.50) 2018 \$550.31 2017 \$119.00 2016 \$104.48 2015 \$103.48 2014 (\$0.26)2013 \$1.44 2012 \$1.78 2011 \$1.62 2010 \$0.80 2009 \$0.62 \$0.04 2007 2005 \$0.08

\$0.77

\$0.01

2002 1996



Fund Revenue Distribution For Period

From 06-16-2019 To 06-30-2019

District Fund	Account	Description	Year	Period Revenue
CRESWELL RUF	RAL FIRE PROTECTION DISTRICT			
60-6012	2 CRESWELL RFPD			
	60-6012-27101	Revenue	2002	\$0.39
	60-6012-27102	Interest Revenue	2002	\$0.47
			Fund Total:	\$0.86
			District Total:	\$0.86
			Totals by Year: 2002	\$0.86



District	Fund	Account	Description		Year	Period Revenue
DEXTER	RURAL	FIRE PROTECTION DISTRICT				
	60-602	0 DEXTER RFPD				
		60-6020-27101	Revenue		2018	\$297.13
					2017	\$64.83
					2016	\$54.30
					2015	\$50.64
					2014	(\$0.16)
					2013	\$0.65
					2012	\$0.69
					2011	\$0.76
					2010	\$0.35
					2009	\$0.25
					2007	\$0.02
					2005	\$0.02
					2002	\$0.18
		60-6020-27102	Interest Revenue		2018	\$7.38
					2017	\$6.70
					2016	\$9.26
					2015	\$12.68
					2014	(\$0.01)
					2013	\$0.27
					2012	\$0.33
					2011	\$0.42
					2010	\$0.21
					2009	\$0.17
					2007	\$0.01
					2005	\$0.02
					2002	\$0.22
		60-6020-27103	Refund Interest Revenue		2019	(\$0.87)
				Fund	d Total:	\$506.45
				Distric	t Total:	\$506.45
				Totals by Year:	2019	(\$0.87)
					2018	\$304.51
					2017	\$71.53
					2016	\$63.56
					2015	\$63.32
					2014	(\$0.17)
					2013	\$0.92
					2012	\$1.02
					2012	\$1.18
					2010	\$0.56
					2009	\$0.42
					2007	\$0.03
					2005	\$0.04
					2002	\$0.40



District Fund Account	Description	Year	Period Revenue
EUGENE RURAL FIRE PROTECTION D	DISTRICT 1		
60-6028 EUGENE RFPD 1			
60-6028-27101	Revenue	2018	\$325.45
		2017	\$69.10
		2016	\$58.38
		2015	\$54.19
		2014	(\$0.16)
		2013	\$0.63
		2012	\$0.58
		2011	\$0.46
		2010	\$0.20
		2009	\$0.17
		2007	\$0.01
		2005	\$0.02
		2002	\$0.24
60-6028-27102	Interest Revenue	2018	\$8.11
		2017	\$7.13
		2016	\$9.94
		2015	\$13.57
		2014	(\$0.01)
		2013	\$0.26
		2012	\$0.28
		2011	\$0.24
		2010	\$0.12
		2009	\$0.12
		2007	\$0.01
		2005	\$0.02
		2002	\$0.29
60-6028-27103	Refund Interest Revenue	2019	(\$0.93)
		Fund Total:	\$548.42
		District Total:	\$548.42
		Totals by Year: 2019	(\$0.93)
		2018	\$333.56
		2017	\$76.23
		2016	\$68.32
		2015	\$67.76
		2014	(\$0.17)
		2013	\$0.89
		2012	\$0.86 \$0.70
		2011	\$0.70
		2010	\$0.32
		2009	\$0.29
		2007	\$0.02
		2005	\$0.04
		2002	\$0.53



District	Fund	Account	Description		Year	Period Revenue
GOSHEN	RURAL	FIRE PROTECTION DISTRICT				
	60-6032	2 GOSHEN RFPD				
		60-6032-27101	Revenue		2018	\$566.81
					2017	\$122.22
					2016	\$104.36
					2015	\$96.55
					2014	(\$0.29)
					2013	\$1.26
					2012	\$1.34
					2011	\$0.88
					2010	\$0.40
					2009	\$0.30
					2007	\$0.02
					2005	\$0.03
		00 0000 07400	Leterant December		2002	\$0.35
		60-6032-27102	Interest Revenue		2018	\$14.12
					2017	\$12.64
					2016	\$17.79
					2015	\$24.20
					2014	(\$0.01)
					2013 2012	\$0.53 \$0.64
					2012	\$0.64 \$0.49
					2011	\$0.49 \$0.24
					2009	\$0.24 \$0.20
					2009	\$0.20 \$0.02
					2007	\$0.02
					2003	\$0.03 \$0.42
					1996	\$0.42
		60-6032-27103	Refund Interest Revenue		2019	(\$1.64)
		00 0002 27 100	Refulla Interest Revenue	_	_	·
				Func	l Total:	\$963.91
				Distric	t Total:	\$963.91
				Totals by Year:	2019	(\$1.64)
					2018	\$580.93
					2017	\$134.86
					2016	\$122.15
					2015	\$120.75
					2014	(\$0.30)
					2013	\$1.79
					2012	\$1.98
					2011	\$1.37
					2010	\$0.64
					2009	\$0.50
					2007	\$0.04
					2005	\$0.06
					2002	\$0.77
					1996	\$0.77
					1330	φυ.υ1



LANE COUNTY

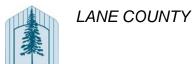
Fund Revenue Distribution For Period From 06-16-2019 To 06-30-2019

District	Fund	Account	Description		Year	Period Revenue
HAZELD	ELL RUF	RAL FIRE PROTECTION DISTRICT				
	60-6034	HAZELDELL RFPD				
		1	Revenue		2018	\$133.03
					2017	\$28.72
					2016	\$24.18
					2015	\$22.38
					2014	(\$0.04)
				:	2013	\$0.29
				:	2012	\$0.31
					2011	\$0.27
					2010	\$0.12
					2009	\$0.09
					2007	\$0.01
					2005	\$0.01
		60-6034-27102	Interest Revenue		2018	\$3.31
					2017	\$2.98
					2016	\$4.13
					2015	\$5.59
					2013	\$0.12
					2012	\$0.15
					2011	\$0.15
					2010	\$0.08
					2009	\$0.06
					2005	\$0.01
		60-6034-27103	Refund Interest Revenue	:	2019	(\$0.40)
				Fund 1	Total:	\$225.55
				District '	Total:	\$225.55
				Totals by Year:	2019	(\$0.40)
					2018	\$136.34
					2017	\$31.70
					2016	\$28.31
					2015	\$27.97
					2014	(\$0.04)
					2013	\$0.41
					2012	\$0.46
					2011	\$0.42
					2010	\$0.20
					2009	\$0.15
					2007	\$0.01
					2005	\$0.02

Page 1



District	Fund	Account	Description		Year	Period Revenue
JUNCTIO	ON CITY	RURAL FIRE PROTECTION DIST				
	60-6036	JUNCTION CITY RFPD				
		60-6036-27101	Revenue		2018	\$1,113.32
					2017	\$235.48
					2016	\$197.21
					2015	\$185.10
					2014	(\$0.70)
					2013	\$2.95
					2012	\$3.25
					2011	\$1.94
					2010	\$0.86
					2009	\$0.66
					2007	\$0.04
					2005	\$0.08
					2002	\$0.53
		60-6036-27102	Interest Revenue		2018	\$27.73
					2017	\$24.33
					2016	\$33.58
					2015	\$46.35
					2014	(\$0.02)
					2013	\$1.23
					2012	\$1.54
					2011	\$1.06
					2010	\$0.53
					2009	\$0.44
					2007	\$0.04
					2005	\$0.08
					2002	\$0.63
		00 0000 07400	Defend leterat Decrease		1996	\$0.01
		60-6036-27103	Refund Interest Revenue		2019	(\$3.21)
				Fund	l Total:	\$1,875.04
				Distric	t Total:	\$1,875.04
				Totals by Year:	2019	(\$3.21)
					2018	\$1,141.05
					2017	\$259.81
					2016	\$230.79
					2015	\$231.45
					2014	(\$0.72)
					2013	\$4.18
					2012	\$4.79
					2011	\$3.00
					2010	\$1.39
					2009	\$1.10
					2007	\$0.08
					2007	\$0.16
					2003	\$1.16
					1996	\$0.01
					1990	φυ.υΊ



District	Fund	Account	Description		Year	Period Revenue
LAKE C	REEK RU	JRAL FIRE PROTECTION DIST				
	60-6039	LAKE CREEK RFPD				
		60-6039-27101	Revenue		2018	\$98.84
					2017	\$21.83
					2016	\$18.80
					2015	\$17.77
					2014	(\$0.05)
					2013	\$0.23
					2012	\$0.25
					2011	\$0.20
					2010	\$0.09
					2009	\$0.07
					2005	\$0.01
					2002	\$0.08
		60-6039-27102	Interest Revenue		2018	\$2.45
					2017	\$2.25
					2016	\$3.19
					2015	\$4.46
					2013	\$0.09
					2012	\$0.12
					2011	\$0.11
					2010	\$0.06
					2009	\$0.05 \$0.01
					2005 2002	\$0.01 \$0.10
		60-6039-27103	Refund Interest Revenue		2002	(\$0.29)
		00-0039-27103	Refulld Interest Revenue		_	
				Fund	d Total:	\$170.72
				Distric	t Total:	\$170.72
				Totals by Year:	2019	(\$0.29)
				-	2018	\$101.29
					2017	\$24.08
					2016	\$21.99
					2015	\$22.23
					2014	(\$0.05)
					2013	\$0.32
					2012	\$0.37
					2011	\$0.31
					2010	\$0.15
					2009	\$0.12
					2009	\$0.02
						\$0.02
					2002	\$0.18



LANE COUNTY

Fund Revenue Distribution For Period From 06-16-2019 To 06-30-2019

District	Fund	Account	Description	Year	Period Revenue
LANE FI	IRE AUTH	HORITY			
	60-6030	LANE COUNTY FIRE DISTRICT #1			
		60-6030-27101	Revenue	2016	\$404.66
				2015	\$375.20
				2014	(\$1.16)
				2013	\$4.81
				2012	\$5.11
				2011	\$4.51
				2010	\$2.00
				2009	\$1.46
				2007	\$0.09
				2005	\$0.16
				2002	\$1.65
				1996	\$0.02
		60-6030-27102	Interest Revenue	2016	\$68.91
				2015	\$93.94
				2014	(\$0.04)
				2013	\$2.01
				2012	\$2.42
				2011	\$2.46
				2010	\$1.26
				2009	\$1.00
				2007	\$0.08
				2005	\$0.15
				2002	\$1.99
				1996	\$0.04
		60-6030-27103	Refund Interest Revenue	2019	(\$2.13)
				Fund Total:	\$970.60
	60-6040		5	2242	40.007.05
		60-6040-27101	Revenue	2018	\$3,927.95
				2017	\$846.34
				2016	\$299.66
				2015	\$275.52
				2014	(\$0.79)
				2013	\$3.34
				2012	\$3.51
				2011 2010	\$3.03 \$1.38
				2009	\$1.38 \$1.04
				2009	\$1.04 \$0.06
				2007	\$0.08
				2003	\$1.24
				1996	\$0.01
		60-6040-27102	Interest Revenue	2018	\$97.79
		00-0040-27102	interest Nevenue	2017	\$87.46
				2017	\$57.46 \$51.01
				2015	\$68.97
				2013	(\$0.03)
				2014	\$1.39
				2013	\$1.66
				2012	\$1.66
				2010	\$0.87
				2009	\$0.71
					


Run: 7/3/2019 3:53:04 PM



Fund Revenue Distribution For Period

From 06-16-2019 To 06-30-2019

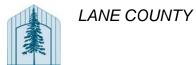
District	Fund	Account	Description		Year	Period Revenue
		60-6040-27102	Interest Revenue		2007	\$0.05
					2005	\$0.11
					2002	\$1.49
					1996	\$0.02
		60-6040-27103	Refund Interest Revenue		2019	(\$9.14)
				Fund	Total:	\$5,666.42
				District	Total:	\$6,637.02
				Totals by Year:	2019	(\$11.27)
					2018	\$4,025.74
					2017	\$933.80
					2016	\$824.24
					2015	\$813.63
					2014	(\$2.02)
					2013	\$11.55
					2012	\$12.70
					2011	\$11.66
					2010	\$5.51
					2009	\$4.21
					2007	\$0.28
					2005	\$0.53
					2002	\$6.37
					1996	\$0.09




District Fun	d Account	Description	Year	Period Revenue
LORANE RUF	RAL FIRE PROTECTION DISTRICT			_
60-6	6042 LORANE RFPD			
	60-6042-27101	Revenue	2018	\$90.87
			2017	\$19.53
			2016	\$18.72
			2015	\$17.61
			2014	(\$0.05)
			2013	\$0.24
			2012	\$0.25
			2011	\$0.23
			2010	\$0.10
			2009	\$0.07
			2007	\$0.01
			2005	\$0.01
			2002	\$0.14
	60-6042-27102	Interest Revenue	2018	\$2.25
			2017	\$2.03
			2016	\$3.19
			2015	\$4.41
			2013	\$0.10
			2012	\$0.12
			2011	\$0.13
			2010	\$0.06
			2009	\$0.05
			2007	\$0.01
			2005	\$0.01
			2002	\$0.17
	60-6042-27103	Refund Interest Revenue	2019	(\$0.27)
			Fund Total:	\$159.99
			District Total:	\$159.99
			Totals by Year: 2019	(\$0.27)
			2018	\$93.12
			2017	\$21.56
			2016	\$21.91
			2015	\$22.02
			2014	(\$0.05)
			2013	\$0.34
			2012	\$0.37
			2011	\$0.36
			2010	\$0.16
			2009	\$0.12
			2007	\$0.02
			2007	\$0.02
			2002	\$0.31



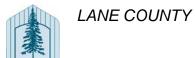
District	_	Account	Description		Year	Period Revenue
LOWELL	RURAL	FIRE PROTECTION DISTRICT				
	60-6044	LOWELL RFPD				
		60-6044-27101	Revenue		2018	\$406.15
					2017	\$87.28
					2016	\$72.91
					2015	\$67.00
					2014	(\$0.20)
					2013	\$0.86
					2012	\$0.95
					2011	\$0.82
					2010	\$0.40
					2009	\$0.30
					2007	\$0.02
					2005	\$0.03
		00 00 44 07400			2002	\$0.39
		60-6044-27102	Interest Revenue		2018	\$10.11
					2017	\$9.02
					2016	\$12.43
					2015	\$16.76
					2014	(\$0.01)
					2013 2012	\$0.35 \$0.44
					2012	\$0.44 \$0.45
					2010	\$0.26
					2009	\$0.21
					2007	\$0.02
					2005	\$0.03
					2002	\$0.47
					1996	\$0.01
		60-6044-27103	Refund Interest Revenue		2019	(\$1.16)
				Fund	l Total:	\$686.30
				District	Total:	\$686.30
				Totals by Year:	2019	(\$1.16)
					2018	\$416.26
					2017	\$96.30
					2016	\$85.34
					2015	\$83.76
					2014	(\$0.21)
					2013	\$1.21
					2012	\$1.39
					2011	\$1.27
					2010	\$0.66
					2009	\$0.51
					2007	\$0.04
					2005	\$0.06
					2002	\$0.86
					1996	\$0.01
					1990	φυ.υ1




District	Fund	Account	Description		Year	Period Revenue
MAPLET	ON FIRE	DEPARTMENT				_
	60-6060	MAPLETON FIRE DISTRICT				
		60-6060-27101	Revenue		2018	\$76.95
					2017	\$24.51
					2016	\$21.07
					2015	\$19.33
					2014	(\$0.05)
					2013	\$0.26
					2012	\$0.27
					2011	\$0.23
					2010	\$0.10
					2009	\$0.08
					2007	\$0.01
					2005	\$0.01
					2002	\$0.07
		60-6060-27102	Interest Revenue		2018	\$1.92
					2017	\$2.54
					2016	\$3.61
					2015	\$4.85
					2013	\$0.10
					2012	\$0.13
					2011	\$0.13
					2010	\$0.06
					2009	\$0.06
					2005	\$0.01
					2002	\$0.08
		60-6060-27103	Refund Interest Revenue		2019	(\$0.27)
				Fund	l Total:	\$156.06
				Distric	t Total:	\$156.06
				Totals by Year:	2019	(\$0.27)
					2018	\$78.87
					2017	\$27.05
					2016	\$24.68
					2015	\$24.18
					2014	(\$0.05)
					2013	\$0.36
					2012	\$0.40
					2012	\$0.36
					2010	\$0.16
					2009	\$0.14
					2007	\$0.01
					2005	\$0.02
					2002	\$0.15



District	Fund	Account	Description	Yea	ar Period Rev	renue
MCKEN	ZIE RUR <i>A</i>	AL FIRE PROTECTION DISTRICT				
	60-6072	MCKENZIE RFPD				
		60-6072-27101	Revenue	201	8 \$1,2	37.65
				201		65.82
				201	6 \$2	25.15
				201		08.72
				201		\$0.65)
				201		\$2.70
				201	2	\$2.89
				201	1	\$2.54
				201		\$1.13
				200	9	\$0.91
				200	7	\$0.06
				200	95	\$0.10
				200		\$1.12
				199	06	\$0.01
		60-6072-27102	Interest Revenue	201	8 \$	30.82
				201	7 \$	27.45
				201		38.34
				201		52.25
				201		\$0.03)
				201		\$1.12
				201		\$1.37
				201		\$1.38
				201		\$0.70
				200	9	\$0.62
				200		\$0.05
				200		\$0.10
				200		\$1.35
				199		\$0.02
		60-6072-27103	Refund Interest Revenue	201	9 (\$3.56)
				Fund Tot	al : \$2,1	00.13
				District Total	al: \$2,1	00.13
				Totals by Year: 201	9 (\$3.56)
				201		68.47
				201		93.27
				201		63.49
				201		60.97
				201		\$0.68)
				201		\$3.82
				201		\$4.26
				201		\$3.92
				201		\$1.83
				200		\$1.53
				200		\$0.11
				200		\$0.20
				200		\$2.47
				199	06	\$0.03



District	Fund	Account	Description	,	Year	Period Revenue
		Y RURAL FIRE PROTECTION DIST				
	60-6045	MOHAWK VALLEY RFPD				
		60-6045-27101	Revenue		2018	\$663.15
					2017	\$117.08
					2016	\$98.08
					2015	\$90.43
					2014	(\$0.28)
					2013	\$1.14
					2012	\$1.22
					2011	\$1.07
					2010	\$0.47
					2009	\$0.35
					2007	\$0.03
					2005	\$0.05
					2002	\$0.57
					1996	\$0.01
		60-6045-27102	Interest Revenue		2018	\$16.50
					2017	\$12.10
					2016	\$16.70
					2015	\$22.64
					2014	(\$0.01)
					2013	\$0.49
					2012	\$0.58
					2011	\$0.58
					2010	\$0.29
					2009	\$0.23
					2007	\$0.02
					2005	\$0.05
					2002	\$0.69
		60-6045-27103	Refund Interest Revenue		1996 2019	\$0.01 (\$1.74)
		00-0043-27103	Refulla Iliterest Revenue		-	
				Fund 1		\$1,042.50
				District 1	Total:	\$1,042.50
				-	2019	(\$1.74)
				2	2018	\$679.65
				2	2017	\$129.18
					2016	\$114.78
					2015	\$113.07
					2014	(\$0.29)
					2013	\$1.63
					2012	\$1.80
					2011	\$1.65
					2010	\$0.76
					2009	\$0.58
					2009	\$0.05
					2005	\$0.10
					2002	\$1.26
				1	1996	\$0.02



OREGON	-		10111 00-10-2019 10 00-30-2019			
District	Fund	Account	Description		Year	Period Revenue
MONRO	E RURAL	FIRE PROTECTION DISTRICT 5J				
	60-6046	MONROE RFPD				
		60-6046-27101	Revenue		2018	\$26.34
					2017	\$5.67
					2016	\$4.88
					2015	\$4.59
					2014	(\$0.01)
					2013	\$0.06
					2012	\$0.06
					2011	\$0.05
					2010	\$0.03
					2009	\$0.02
		00 00 10 07100			2002	\$0.03
		60-6046-27102	Interest Revenue		2018	\$0.65
					2017	\$0.60
					2016	\$0.82
					2015	\$1.15 \$0.02
					2013 2012	\$0.02 \$0.03
					2012	\$0.03
					2010	\$0.02
					2009	\$0.01
					2002	\$0.04
		60-6046-27103	Refund Interest Revenue		2019	(\$0.08)
		00 00 10 27 100	rtorana miorost rtoronas		_	-
				Fund	Total:	\$45.01
				District	Total:	\$45.01
				Totals by Year:	2019	(\$0.08)
					2018	\$26.99
					2017	\$6.27
					2016	\$5.70
					2015	\$5.74
					2014	(\$0.01)
					2013	\$0.08
					2012	\$0.09
					2011	\$0.08
					2010	\$0.05
					2009	\$0.03
					_000	ψ0.00

\$0.07

2002



LANE COUNTY

District Fund	d Account	Description	Year	Period Revenue
OREGON DEP	PT. OF FORESTRY			
55-0	000 OREGON DEPT. OF FORESTRY			
	55-0000-27101	Revenue	2018	\$241.07
			2017	\$41.18
			2016	\$35.18
			2015	\$32.76
			2014	(\$0.11)
			2013	\$0.49
			2012	\$0.53
			2011	\$0.44
			2010	\$0.19
			2009	\$0.15
			2007	\$0.01
			2005	\$0.02
			2002	\$0.17
			1996	\$0.01
	55-0000-27102	Interest Revenue	2018	\$6.01
			2017	\$4.25
			2016	\$5.99
			2015	\$8.19
			2014	(\$0.01)
			2013	\$0.20 \$0.25
			2012	\$0.25 \$0.24
			2011 2010	\$0.24 \$0.12
			2009	\$0.12
			2009	\$0.10
			2007	\$0.02
			2002	\$0.21
			1996	\$0.02
	55-0000-27103	Refund Interest Revenue	2019	(\$0.65)
			Fund Total:	
55-0	001 OREGON DEPT. OF FORESTRY		Fund Total:	\$377.04
00 0	55-0001-27101	Revenue	2018	\$291.76
	33 0001 27 101	Revende	2017	\$42.55
			2016	\$37.05
			2015	\$35.43
			2014	(\$0.12)
			2013	\$0.49
			2012	\$0.54
			2011	\$0.48
			2010	\$0.22
			2009	\$0.16
			2007	\$0.01
			2005	\$0.02
			2002	\$0.18
	FF 0004 07400	Interest Revenue	2018	\$7.25
	55-0001-27102		2017	\$4.40
	55-0001-27102			
	55-0001-27102		2016	\$6.32
	55-0001-27102			
	55-0001-27102		2016	\$6.32
	55-0001-27102		2016 2015	\$6.32 \$8.87



District	Fund	Account	Description	Year	Period Revenue
		55-0001-27102	Interest Revenue	2011	\$0.25
				2010	\$0.14
				2009	\$0.11
				2007	\$0.01
				2005	\$0.02
				2002	\$0.21
		55-0001-27103	Refund Interest Revenue	2019	(\$0.75)
				Fund Total:	\$436.04
	55-0002				
		55-0002-27101	Revenue	2018	\$352.35
				2017	\$85.28
				2016	\$71.12
				2015	\$65.39
				2014	(\$0.21)
				2013	\$0.89
				2012	\$0.93
				2011	\$0.80
				2010	\$0.35
				2009	\$0.28
				2007	\$0.02
				2005	\$0.03
				2002	\$0.36
		55-0002-27102	Interest Revenue	2018	\$8.78
		00 0002 21 102		2017	\$8.82
				2016	\$12.11
				2015	\$16.38
				2014	(\$0.01)
				2014	\$0.37
				2013	\$0.44
				2012	\$0.44
				2010	
					\$0.21
				2009	\$0.19
				2007	\$0.01
				2005	\$0.03
				2002	\$0.43
		55-0002-27103	Refund Interest Revenue	2019	(\$1.07)
	55-0003	3 OREGON DEPT. OF FORESTRY		Fund Total:	\$624.72
	33-000		Davanua	2010	\$467.32
		55-0003-27101	Revenue	2018	
				2017	\$104.85
				2016	\$91.38
				2015	\$83.07
				2014	(\$0.26)
				2013	\$1.11
				2012	\$1.21
				2011	\$1.07
				2010	\$0.49
				2009	\$0.36
				2007	\$0.02
				2005	\$0.04
				2002	\$0.39
		55-0003-27102	Interest Revenue	2018	\$11.62
				2017	\$10.85



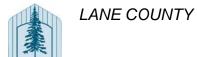
Run: 7/3/2019 3:53:04 PM

LANE COUNTY

District Fu	nd Account	Description		Year	Period Revenue
	55-0003-27102	Interest Revenue		2016	\$15.57
				2015	\$20.80
				2014	(\$0.01)
				2013	\$0.47
				2012	\$0.57
				2011	\$0.58
				2010	\$0.30
				2009	\$0.24
				2007	\$0.02
				2005	\$0.04
				2002	\$0.47
	55-0003-27103	Refund Interest Revenue		2019	(\$1.39)
			Fund	Total:	\$811.18
			District	Total:	\$2,248.98
			Totals by Year:	2019	(\$3.86)
				2018	\$1,386.16
				2017	\$302.18
				2016	\$274.72
				2015	\$270.89
				2014	(\$0.74)
				2013	\$4.22
				2012	\$4.72
				2011	\$4.30
				2010	\$2.02
				2009	\$1.59
				2007	\$0.11
				2005	\$0.22
				2002	\$2.42
				1996	\$0.03



District	Fund	Account	Description		Year	Period Revenue
PLEASA	NT HILL	RURAL FIRE PROTECTION DIST				
	60-6048	B PLEASANT HILL RFPD				
		60-6048-27101	Revenue		2018	\$332.80
					2017	\$73.11
					2016	\$61.20
					2015	\$56.91
					2014	(\$0.17)
					2013	\$0.74
					2012	\$0.77
					2011	\$0.66
					2010	\$0.28
					2009	\$0.21
					2007	\$0.01
					2005	\$0.02
		00 00 40 07400	Interest Devenue		2002	\$0.26
		60-6048-27102	Interest Revenue		2018	\$8.28
					2017	\$7.56
					2016	\$10.43
					2015	\$14.24
					2014	(\$0.01)
					2013 2012	\$0.30 \$0.37
					2012	\$0.37 \$0.37
					2011	\$0.37 \$0.18
					2009	\$0.18 \$0.14
					2009	\$0.14
					2007	\$0.01
					2003	\$0.02
					1996	\$0.01
		60-6048-27103	Refund Interest Revenue		2019	(\$0.96)
		00 0040 27 103	Refulla Interest Revenue		_	
				Func	l Total:	\$568.05
				Distric	t Total:	\$568.05
				Totals by Year:	2019	(\$0.96)
					2018	\$341.08
					2017	\$80.67
					2016	\$71.63
					2015	\$71.15
					2014	(\$0.18)
					2013	\$1.04
					2012	\$1.14
					2011	\$1.03
					2010	\$0.46
					2009	\$0.35
					2007	\$0.02
					2005	\$0.04
					2002	\$0.57
					1996	\$0.01
					1990	φυ.υΊ



District	Fund	Account	Description		Year	Period Revenue
SANTA (URAL FIRE PROTECTION DIST				
	60-6052					
		60-6052-27101	Revenue		2018	\$888.99
					2017	\$191.65
					2016	\$162.71
					2015	\$151.40
					2014	(\$0.33)
					2013	\$2.20
					2012	\$2.32
					2011	\$2.02
					2010	\$0.91
					2009	\$0.66
					2007	\$0.03
					2005	\$0.05
					2002	\$0.57
					1996	\$0.01
		60-6052-27102	Interest Revenue		2018	\$22.13
					2017	\$19.81
					2016	\$27.71
					2015	\$37.90
					2014	(\$0.01)
					2013	\$0.91
					2012	\$1.09
					2011	\$1.11
					2010	\$0.57
					2009	\$0.45
					2007	\$0.02
					2005	\$0.05
					2002	\$0.69
					1996	\$0.01
		60-6052-27103	Refund Interest Revenue		2019	(\$2.67)
				Fund	Total:	\$1,512.96
				District	Total:	\$1,512.96
				Totals by Year:	2019	(\$2.67)
					2018	\$911.12
					2017	\$211.46
					2016	\$190.42
					2015	\$189.30
					2014	(\$0.34)
					2013	\$3.11
					2012	\$3.41
					2011	\$3.13
					2010	\$1.48
					2009	\$1.11
					2007	\$0.05
					2005	\$0.10
					2002	\$1.26
					1996	\$0.02



Run: 7/3/2019 3:53:04 PM

	Fund	Account	Description		Year	Period Revenue
SIUSLAW	VALLE	Y FIRE & RESCUE				
e	60-6056	SIUSLAW VALLEY FIRE & RESCUE				
		60-6056-27101	Revenue		2018	\$1,648.97
					2017	\$351.47
					2016	\$298.01
					2015	\$277.72
					2014	(\$0.87)
					2013	\$3.00
					2012	\$3.05
					2011	\$2.66
					2010	\$0.96
					2009	\$0.69
					2007	\$0.04
					2005	\$0.08
					2002	\$0.82
					1996	\$0.01
		60-6056-27102	Interest Revenue		2018	\$41.05
					2017	\$36.33
					2016	\$50.76
					2015	\$69.53
					2014	(\$0.04)
					2013	\$1.25
					2012	\$1.44
					2011	\$1.46
					2010	\$0.59
					2009	\$0.48
					2007	\$0.04
					2005	\$0.08
					2002	\$0.99
					1996	\$0.02
		60-6056-27103	Refund Interest Revenue		2019	(\$4.69)
				Fund	l Total:	\$2,785.90
				District	: Total:	\$2,785.90
				Totals by Year:	2019	(\$4.69)
					2018	\$1,690.02
					2017	\$387.80
					2016	\$348.77
					2015	\$347.25
					2014	(\$0.91)
					2013	\$4.25
					2012	\$4.49
					2012	
						\$4.12 \$1.55
					2010	\$1.55
					2009	\$1.17
					2007	\$0.08
					2005	\$0.16
					2002	\$1.81
					1996	\$0.03



District	Fund	Account	Description		Year	Period Revenue
SOUTH L	ANE CO	UNTY FIRE & RESCUE				
	60-6065	SOUTH LANE COUNTY FIRE & RESO	CUE			
		60-6065-27101	Revenue		2018	\$3,040.40
					2017	\$655.15
					2016	\$551.64
					2015	\$423.46
					2014	(\$1.29)
					2013	\$5.39
					2012	\$4.06
					2011	\$3.54
					2010	\$1.58
					2009	\$1.17
					2007	\$0.07
					2005	\$0.13
		60-6065-27102	Interest Revenue		2018	\$75.69
					2017	\$67.70
					2016	\$93.94
					2015	\$106.00
					2014	(\$0.05)
					2013	\$2.25
					2012 2011	\$1.92 \$1.93
					2011	\$1.93 \$0.99
					2010	\$0.99 \$0.79
					2009	\$0.79 \$0.06
					2007	\$0.00 \$0.12
		60-6065-27103	Refund Interest Revenue		2019	(\$8.29)
		00-0003-27103	iveralia iliterest ivevenue	Fund	d Total:	
						\$5,028.35
				Distric	t Total:	\$5,028.35
				Totals by Year:	2019	(\$8.29)
					2018	\$3,116.09
					2017	\$722.85
					2016	\$645.58
					2015	\$529.46
					2014	(\$1.34)
					2013	\$7.64
					2012	\$5.98
					2011	\$5.47
					2010	\$2.57
					2009	\$1.96
					2007	\$0.13
					2005	\$0.25



LANE COUNTY

Fund Revenue Distribution For Period

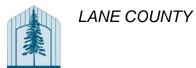
From 06-16-2019 To 06-30-2019

District	Fund	Account	Description	Yea	Period Revenue
SOUTHE	RN LAN	E COUNTY FIRE PROTE	CTION DIS		
	60-6064	SOUTHERN LANE CO	OUNTY FIRE PROTECTION DISTRICT		
		60-6064-27101	Revenue	2002	\$0.47
				1996	\$0.01
		60-6064-27102	Interest Revenue	2002	2 \$0.57
				1996	\$0.01
				Fund Tota	I: \$1.06
				District Tota	\$1.06
				Totals by Year: 2002	2 \$1.04
				1996	\$0.02



LANE COUNTY

District	Fund	Account	Description		Year	Period Revenue
SWISSH	IOME DE	ADWOOD RURAL FIRE PROTECTION				
	60-6068	SWISSHOME DEADWOOD RFPD				
		60-6068-27101	Revenue		2018	\$49.98
					2017	\$10.87
					2016	\$9.20
					2015	\$8.56
					2014	(\$0.03)
					2013	\$0.11
					2012	\$0.13
					2011	\$0.11
					2010	\$0.05
					2009	\$0.03
					2002	\$0.05
		60-6068-27102	Interest Revenue		2018	\$1.24
					2017	\$1.13
					2016	\$1.56
					2015	\$2.15
					2013	\$0.05
					2012	\$0.05
					2011	\$0.06
					2010	\$0.03
					2009	\$0.02
					2002	\$0.06
		60-6068-27103	Refund Interest Revenue		2019	(\$0.14)
				Fund	d Total:	\$85.27
				Distric	t Total:	\$85.27
				Totals by Year:	2019	(\$0.14)
					2018	\$51.22
					2017	\$12.00
					2016	\$10.76
					2015	\$10.71
					2014	(\$0.03)
					2013	\$0.16
					2012	\$0.18
					2011	\$0.17
					2010	\$0.08
					2009	\$0.05
					2009	\$0.11
					2002	φυ. ΓΊ



Run: 7/3/2019 3:53:04 PM

Fund Revenue Distribution For Period

From 06-16-2019 To 06-30-2019

District	Fund	Account	Description		Year	Period Revenue
UPPER I	MCKENZ	IE RURAL FIRE PROTECTION DIS				
	60-6075	UPPER MCKENZIE RFPD				
		60-6075-27101	Revenue		2018	\$199.21
					2017	\$43.88
					2016	\$37.35
					2015	\$34.84
					2014	(\$0.12)
					2013	\$0.45
					2012	\$0.35
					2011	\$0.29
					2010	\$0.11
					2009	\$0.08
					2005	\$0.01
		60-6075-27102	Interest Revenue		2002 2018	\$0.10 \$4.96
		00-0073-27102	Interest Revenue		2016	\$4.96 \$4.55
					2017	\$6.35
					2015	\$8.72
					2013	(\$0.01)
					2013	\$0.19
					2012	\$0.16
					2011	\$0.16
					2010	\$0.07
					2009	\$0.06
					2005	\$0.01
					2002	\$0.12
		60-6075-27103	Refund Interest Revenue		2019	(\$0.58)
				Fund	d Total:	\$341.31
				Distric	t Total:	\$341.31
				Totals by Year:	2019	(\$0.58)
					2018	\$204.17
					2017	\$48.43
					2016	\$43.70
					2015	\$43.56
					2014	(\$0.13)
					2013	\$0.64
					2012	\$0.51
					2011	\$0.45
					2010	\$0.18
					2009	\$0.14
					2005	\$0.02
					2002	\$0.22



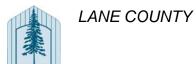
District	Fund	Account	Description		Year	Period Revenue
WILLAK	ENZIE RI	URAL FIRE PROTECTION DIST				
	60-6080	WILLAKENZIE RFPD				
		60-6080-27101	Revenue		2018	\$484.09
					2017	\$104.15
					2016	\$88.19
					2015	\$82.55
					2014	(\$0.26)
					2013	\$1.13
					2012	\$1.22
					2011	\$1.06
					2010	\$0.48
					2009	\$0.35
					2007	\$0.02
					2005	\$0.04
					2002	\$0.42
					1996	\$0.01
		60-6080-27102	Interest Revenue		2018	\$12.03
					2017	\$10.76
					2016	\$15.02
					2015	\$20.67
					2014	(\$0.01)
					2013	\$0.48
					2012	\$0.57
					2011	\$0.58
					2010	\$0.30
					2009	\$0.24
					2007	\$0.02
					2005	\$0.04
					2002	\$0.51
					1996	\$0.01
		60-6080-27103	Refund Interest Revenue		2019	(\$1.41)
				Fund	Total:	\$823.26
				District	Total:	\$823.26
				Totals by Year:	2019	(\$1.41)
					2018	\$496.12
					2017	\$114.91
					2016	\$103.21
					2015	\$103.22
					2014	(\$0.27)
					2013	\$1.61
					2012	\$1.79
					2012	\$1.64
					2010	\$0.78
					2009	\$0.59
					2007	\$0.04
					2005	\$0.08
					2002	\$0.93
					1996	\$0.02



District	Fund	Account	Description		Year	Period Revenue
ZUMWA	LT RURA	L FIRE PROTECTION DISTRICT				
	60-6084	ZUMWALT RFPD				
		60-6084-27101	Revenue		2018	\$271.86
					2017	\$58.09
					2016	\$50.58
					2015	\$45.02
					2014	(\$0.13)
					2013	\$0.58
					2012	\$0.60
					2011	\$0.52
					2010	\$0.23
					2009	\$0.17
					2007	\$0.01
					2005	\$0.02
					2002	\$0.23
		60-6084-27102	Interest Revenue		2018	\$6.77
					2017	\$5.99
					2016	\$8.61
					2015	\$11.25
					2014	(\$0.01)
					2013	\$0.24
					2012	\$0.28
					2011	\$0.28
					2010	\$0.15
					2009	\$0.12
					2007	\$0.01
					2005	\$0.02
					2002	\$0.28
		60-6084-27103	Refund Interest Revenue		2019	(\$0.79)
				Fund	d Total:	\$460.98
				Distric	t Total:	\$460.98
				Totals by Year:	2019	(\$0.79)
					2018	\$278.63
					2017	\$64.08
					2016	\$59.19
					2015	\$56.27
					2014	(\$0.14)
					2013	\$0.82
					2012	\$0.88
					2011	\$0.80
					2010	\$0.38
					2009	\$0.29
					2009	\$0.02
						\$0.02 \$0.04
					2005	
					2002	\$0.51



District	Fund	Account	Description	,	Year	Period Revenue
FERN RI	IDGE LIB	RARY DISTRICT				
	69-6925	FERN RIDGE LIBRARY DISTRICT				
		69-6925-27101	Revenue	:	2018	\$573.90
				:	2017	\$123.70
				:	2016	\$89.16
					2015	\$80.98
					2014	(\$0.25)
					2013	\$0.99
					2012	\$1.08
					2011	\$0.98
					2010	\$0.44
					2009	\$0.32
					2007	\$0.02
					2005	\$0.03
					2002	\$0.31
		69-6925-27102	Interest Revenue		2018	\$14.28
					2017	\$12.79
					2016	\$15.18
					2015	\$20.28
					2014	(\$0.01)
					2013	\$0.42 \$0.51
					2012 2011	\$0.51 \$0.53
					2011	\$0.27
					2009	\$0.22
					2003	\$0.02
					2005	\$0.03
					2002	\$0.37
		69-6925-27103	Refund Interest Revenue		2019	(\$1.55)
				Fund ⁻	Total:	\$935.00
				District 7	Total:	\$935.00
				Totals by Year:	2019	(\$1.55)
				-	2018	\$588.18
					2017	\$136.49
					2016	\$104.34
					2015	\$101.26
					2014	(\$0.26)
					2013	\$1.41
					2012	\$1.59
					2011	\$1.51
					2010	\$0.71
					2009	\$0.54
					2007	\$0.04
					2007	\$0.04
					2003	\$0.68
				-	2002	\$0.08



District	Fund	Account	Description		Year	Period Revenue
LANE LI	BRARY I	DISTRICT				
	69-6950	LANE LIBRARY DISTRICT				
		69-6950-27101	Revenue		2018	\$357.53
					2017	\$75.71
					2016	\$63.73
					2015	\$58.90
					2014	(\$0.18)
					2013	\$0.77
					2012	\$0.81
					2011	\$0.70
					2010	\$0.31
					2009	\$0.22
					2007	\$0.01
					2005	\$0.02
		69-6950-27102	Interest Revenue		2018	\$8.90
					2017	\$7.82
					2016	\$10.84
					2015	\$14.74
					2014	(\$0.01) \$0.32
					2013 2012	\$0.32 \$0.39
					2012	\$0.38
					2010	\$0.20
					2009	\$0.15
					2009	\$0.01
					2005	\$0.02
		69-6950-27103	Refund Interest Revenue		2019	(\$1.02)
		00 0000 27 100	rtorana miorost rtovonas	Fund	d Total:	\$601.27
				Distric	t Total:	\$601.27
				Totals by Year:	2019	(\$1.02)
					2018	\$366.43
					2017	\$83.53
					2016	\$74.57
					2015	\$73.64
					2014	(\$0.19)
					2013	\$1.09
					2012	\$1.20
					2011	\$1.08
					2010	\$0.51
					2009	\$0.37
					2007	\$0.02
					2005	\$0.04



Run: 7/3/2019 3:53:04 PM

Fund Revenue Distribution For Period

From 06-16-2019 To 06-30-2019

District	Fund	Account	Description		Year	Period Revenue
SIUSLAV	W PUBLI	C LIBRARY DISTRICT				_
	69-6975	S SIUSLAW PUBLIC LIBRARY DISTRIC	т			
		69-6975-27101	Revenue		2018	\$825.55
					2017	\$177.41
					2016	\$150.05
					2015	\$139.89
					2014	(\$0.45)
					2013	\$1.85
					2012	\$1.98
					2011	\$1.74
					2010	\$0.78
					2009	\$0.57
					2007	\$0.04
					2005	\$0.07
					2002	\$0.77
					1996	\$0.01
		69-6975-27102	Interest Revenue		2018	\$20.54
					2017	\$18.33
					2016	\$25.55
					2015	\$34.99
					2014	(\$0.02)
					2013	\$0.76
					2012	\$0.94
					2011	\$0.96
					2010	\$0.49
					2009	\$0.38
					2007	\$0.03
					2005	\$0.07
					2002	\$0.93
					1996	\$0.01
		69-6975-27103	Refund Interest Revenue		2019	(\$2.38)
				Fund	d Total:	\$1,401.84
				Distric	t Total:	\$1,401.84
				Totals by Year:	2019	(\$2.38)
					2018	\$846.09
					2017	\$195.74
					2016	\$175.60
					2015	\$174.88
					2014	(\$0.47)
					2013	\$2.61
					2012	\$2.92
					2011	\$2.70
					2010	\$1.27
					2009	\$0.95
					2007	\$0.07
					2005	\$0.14
					2002	\$1.70
					1996	\$0.02



District	Fund	Account	Description	Ye	ar	Period Revenue
RIVER R		RK & RECREATION DISTRICT				
	70-7010					
		70-7010-27101	Revenue	201		\$1,624.62
				201		\$347.86
				201		\$295.98
				201		\$276.01
				201		(\$0.94)
				201		\$3.99
				201		\$4.25
				201		\$3.68
				201		\$1.66
				200		\$1.20
				200		\$0.07
				200		\$0.13
				200		\$1.49
				199		\$0.02
		70-7010-27102	Interest Revenue	201		\$40.43
				201		\$35.93
				201		\$50.39
				201		\$69.09
				201		(\$0.04)
				201		\$1.66
				201		\$2.01
				201		\$2.02
				201		\$1.03
				200		\$0.81
				200		\$0.06
				200		\$0.13
				200		\$1.80
				199		\$0.04
		70-7010-27103	Refund Interest Revenue	201		(\$4.72)
				Fund Tot	tal:	\$2,760.66
				District Tot	tal:	\$2,760.66
				Totals by Year: 201	19	(\$4.72)
				201		\$1,665.05
				201		\$383.79
				201		\$346.37
				201		\$345.10
				201		(\$0.98)
				20°		\$5.65
				20°		\$6.26
				20		\$5.70
				II		
				201		\$2.69
				200		\$2.01
				200		\$0.13
				200		\$0.26
				200		\$3.29
				199	96	\$0.06



District	Fund	Account	Description	Year	Period Revenue
WILLAM	IALANE F	PARK & RECREATION DISTRICT			
	70-7020	WILLAMALANE PARK & RECREATIO	N DISTRICT		
		70-7020-27101	Revenue	2018	\$9,604.33
				2017	\$2,075.08
				2016	\$1,774.81
				2015	\$1,645.77
				2014	(\$5.35)
				2013	\$22.70
				2012	\$20.10
				2011	\$17.42
				2010	\$7.69
				2009	\$5.74
				2007	\$0.39
				2005	\$0.72
				2002	\$8.01
				1996	\$0.09
		70-7020-27102	Interest Revenue	2018	\$239.11
				2017	\$214.43
				2016	\$302.24
				2015	\$412.01
				2014	
				2013	\$9.43
				2012	\$9.51
				2011	\$9.51
				2010	\$4.82
				2009	\$3.88
				2007	\$0.32
				2005	\$0.70
				2002	\$9.65
				1996	\$0.15
		70-7020-27103	Refund Interest Revenue	2019	(\$27.95)
				Fund Total	\$16,365.09
				District Total	\$16,365.09
				Totals by Year: 2019	(\$27.95)
				2018	\$9,843.44
				2017	
				2016	\$2,077.05
				2015	\$2,057.78
				2014	(\$5.57)
				2013	\$32.13
				2012	
				2012	\$26.93
				2010	\$12.51
				2009	\$9.62
				2007	\$0.71
				2005	\$1.42
				2002	
				1996	\$0.24



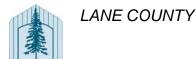
Run: 7/3/2019 3:53:04 PM

LANE COUNTY

District	Fund Accoun	t	Description		Year	Period Revenue
ALSEA S	SCHOOL DISTRIC	T 7J				
	45-4114 ALSE	A SCHOOL DISTRICT 7J				
	45-4114	-27101	Revenue		2018	\$8.14
					2017	\$1.76
					2016	\$1.49
					2015	\$1.39
					2013	\$0.02
					2012	\$0.02
					2011	\$0.02
					2010	\$0.01
					2002	\$0.01
	45-4114	-27102	Interest Revenue		2018	\$0.31
					2017	\$0.29
					2016	\$0.40
					2015	\$0.53
					2013	\$0.01
					2012	\$0.01
					2011	\$0.01
					2010	\$0.01
					2009	\$0.01
	45 4444	07400	Defined Interest Devices		2002	\$0.02
	45-4114	-2/103	Refund Interest Revenue		2019	(\$0.03)
				Fund	d Total:	\$14.43
				Distric	t Total:	\$14.43
				Totals by Year:		(\$0.03)
					2018	\$8.45
					2017	\$2.05
					2016	\$1.89
					2015	\$1.92
					2013	\$0.03
					2012	\$0.03
					2011	\$0.03
					2010	\$0.02
					2009	\$0.01
					2002	\$0.03



District	Fund	Account	Description	Year	Period Revenue
BETHEL	. SCHOOI	L DISTRICT 52			
	45-4052	BETHEL SCHOOL DISTRICT 52			
		45-4052-27101	Revenue	2018	\$13,543.93
				2017	\$2,859.62
				2016	\$2,354.20
				2015	\$2,927.39
				2014	(\$9.03)
				2013	\$37.15
				2012	\$40.31
				2011	\$34.93
				2010	\$15.79
				2009	\$13.30
				2007	\$0.82
				2005	\$1.43
				2002	\$16.01
				1996	\$0.17
		45-4052-27102	Interest Revenue	2018	\$520.24
				2017	\$455.97
				2016	\$618.60
				2015	\$1,130.75
				2014	(\$0.57)
				2013	\$23.82
				2012	\$29.41
				2011	\$29.42
				2010	\$15.25
				2009	\$13.87
				2007	\$1.03
				2005	\$2.13
				2002	\$29.79
				1996	\$0.45
		45-4052-27103	Refund Interest Revenue	2019	(\$42.64)
				Fund Total:	\$24,663.54
	47-4521	BETHEL SCHOOL DISTRICT 52 BON	D		
		47-4521-27101	Revenue	2018	\$4,191.66
				2017	\$913.74
				2016	\$760.65
		47-4521-27102	Interest Revenue	2018	\$161.03
				2017	\$145.69
				2016	\$199.87
		47-4521-27103	Refund Interest Revenue	2019	(\$8.11)
				Fund Total:	\$6,364.53



District Fund **Period Revenue** Account Description Year \$31,028.07 **District Total:** 2019 (\$50.75) Totals by Year: 2018 \$18,416.86 2017 \$4,375.02 2016 \$3,933.32 2015 \$4,058.14 2014 (\$9.60)2013 \$60.97 2012 \$69.72 2011 \$64.35 2010 \$31.04 2009 \$27.17


2007

2005

2002 1996 \$1.85

\$3.56 \$45.80


\$0.62



Fund Revenue Distribution For Period

From 06-16-2019 To 06-30-2019

District	Fund	Account	Description		Year	Period Revenue
BLACHL	Y SCHO	OL DISTRICT 90				
	45-4090	BLACHLY SCHOOL DISTRICT				
		45-4090-27101	Revenue		2018	\$251.89
					2017	\$54.25
					2016	\$45.95
					2015	\$43.09
					2014	(\$0.13)
					2013	\$0.55
					2012	\$0.60
					2011	\$0.51
					2010	\$0.24
					2009	\$0.17
					2007	\$0.01
					2005	\$0.02
		45 4000 07400			2002	\$0.21
		45-4090-27102	Interest Revenue		2018	\$9.68
					2017	\$8.65
					2016	\$12.07
					2015	\$16.65
					2014	(\$0.01)
					2013	\$0.34
					2012	\$0.43
					2011 2010	\$0.43 \$0.23
					2009	\$0.19
					2009	\$0.01
					2007	\$0.03
					2002	\$0.39
					1996	\$0.01
		45-4090-27103	Refund Interest Revenue		2019	(\$0.72)
				Fund	d Total:	\$445.74
				Distric		\$445.74
				Totals by Year:	2019	(\$0.72)
					2018	\$261.57
					2017	\$62.90
					2016	\$58.02
					2015	\$59.74
					2014	(\$0.14)
					2013	\$0.89
					2012	\$1.03
					2011	\$0.94
					2010	\$0.47
					2009	\$0.36
					2007	\$0.02
					2005	\$0.05
					2002	\$0.60
					1996	\$0.01
					-	*



District	Fund	Account	Description	Yea	r Period Revenue
CRESW	ELL SCH	OOL DISTRICT 40			
	45-4040	CRESWELL SCHOOL DISTRICT 40			
		45-4040-27101	Revenue	2018	8 \$4,240.47
				201	7 \$908.99
				2010	6 \$853.47
				201	5 \$793.67
				201	4 (\$2.52)
				2013	
				2012	
				201	
				2010	
				2009	
				200	
				200	
				2002	
				1990	
		45-4040-27102	Interest Revenue	2018	
				201	
				2010	
				201	
				2014	
				2013	
				2012	
				201	
				2010	
				2009	
				200	
				200	
				200	
			5.4.11	1990	
		45-4040-27103	Refund Interest Revenue	2019	
				Fund Tota	al: \$7,700.01
				District Tota	al: \$7,700.01
				Totals by Year: 2019	9 (\$12.68)
				2018	8 \$4,403.36
				201	7 \$1,053.94
				2010	
				201	5 \$1,100.22
				2014	
				201:	
				201:	
				201	
				2010	
				2009	
				200	
				200	
				2003	
				l l	
				1990	6 \$0.08



District	Fund	Account	Description		Year	Period Revenue
CROW-A	APPLEG <i>A</i>	ATE-LORANE SCHOOL DISTRICT 66				_
	45-4066		OL DISTRICT 66			
		45-4066-27101	Revenue		2018	\$1,428.50
					2017	\$294.67
					2016	\$212.20
					2015	\$191.04
					2014	(\$0.58)
					2013	\$2.39
					2012	\$2.55
					2011	\$2.45
					2010	\$1.14
					2009	\$0.87
					2007	\$0.05
					2005	\$0.09
					2002	\$1.22
					1996	\$0.01
		45-4066-27102	Interest Revenue		2018	\$54.85
					2017	\$46.97
					2016	\$55.77
					2015	\$73.79
					2014	(\$0.04)
					2013	\$1.54
					2012	\$1.86
					2011	\$2.07
					2010	\$1.09
					2009	\$0.90
					2007	\$0.07
					2005	\$0.14
					2002	\$2.28
					1996	\$0.03
		45-4066-27103	Refund Interest Revenue		2019	(\$3.81)
				Fund	Total:	\$2,374.11
				District	Total:	\$2,374.11
				Totals by Year:	2019	(\$3.81)
				-	2018	\$1,483.35
					2017	\$341.64
					2016	\$267.97
					2015	\$264.83
					2014	(\$0.62)
					2013	\$3.93
					2012	\$4.41
					2012	
						\$4.52
					2010	\$2.23
					2009	\$1.77
					2007	\$0.12
					2005	\$0.23
					2002	\$3.50
					1996	\$0.04



District	Fund	Account	Description		Year	Period Revenue
EUGENE	SCHOO	L DISTRICT 4J				
	45-4004	EUGENE SCHOOL DISTRICT 4J				
		45-4004-27101	Revenue		2018	\$94,823.19
					2017	\$19,896.47
					2016	\$16,503.41
					2015	\$15,234.16
					2014	(\$46.67)
					2013	\$189.04
					2012	\$188.69
					2011	\$173.08
					2010	\$79.69
					2009	\$63.36
					2007	\$3.99
					2005	\$6.88
					2002	\$69.27
					1996	\$0.71
		45-4004-27102	Interest Revenue		2018	\$3,642.49
					2017	\$3,172.52
					2016	\$4,336.40
					2015	\$5,884.40
					2014	(\$2.93)
					2013	\$121.21
					2012	\$137.68
					2011	\$145.80
					2010	\$76.90
					2009	\$66.13
					2007	\$5.03
					2005	\$10.24
					2002	\$128.84
					1996	\$1.83
		45-4004-27103	Refund Interest Revenue		2019	(\$268.12)
				Fund	l Total:	\$164,643.69
				District	t Total:	\$164,643.69
				Totals by Year:	2019	(\$268.12)
					2018	\$98,465.68
					2017	\$23,068.99
					2016	\$20,839.81
					2015	\$21,118.56
					2014	(\$49.60)
					2013	\$310.25
					2012	\$326.37
					2011	\$318.88
					2010	\$156.59
					2009	\$129.49
					2009	\$9.02
					2005	\$17.12
					2002	\$198.11
					1996	\$2.54



Run: 7/3/2019 3:53:04 PM

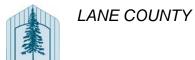
District	Fund	Account	Description		Year	Period Revenue
FERN RI	DGE SCH	HOOL DISTRICT 28J				_
	45-4028	FERN RIDGE SCHOOL DISTRICT 28J				
		45-4028-27101	Revenue		2018	\$5,371.25
					2017	\$1,148.20
					2016	\$959.03
					2015	\$892.79
					2014	(\$2.74)
					2013	\$11.50
					2012	\$12.13
					2011	\$10.74
					2010	\$4.77
					2009	\$3.46
					2007	\$0.21
					2005	\$0.39
					2002	\$4.03
					1996	\$0.03
		45-4028-27102	Interest Revenue		2018	\$206.31
					2017	\$183.09
					2016	\$251.99
					2015	\$344.87
					2014	(\$0.17)
					2013	\$7.37
					2012	\$8.85
					2011	\$9.05
					2010	\$4.60
					2009	\$3.61
					2007	\$0.27
					2005	\$0.58
					2002	\$7.50
					1996	\$0.09
		45-4028-27103	Refund Interest Revenue		2019	(\$15.44)
				Fund	Total:	\$9,428.36
				District	Total:	\$9,428.36
				Totals by Year:	2019	(\$15.44)
				-	2018	\$5,577.56
					2017	\$1,331.29
					2016	\$1,211.02
					2015	\$1,237.66
					2014	(\$2.91)
					2013	\$18.87
					2012	\$20.98
					2012	\$19.79
					2010	\$9.37
						\$7.07
					2009	
					2007	\$0.48
					2005	\$0.97
					2002	\$11.53
					1996	\$0.12



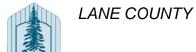
OREGON	-	F	rom 06-16-2019 10 06-30-2019			
District	Fund	Account	Description		Year	Period Revenue
HARRIS	BURG SC	CHOOL DISTRICT 7				
	45-4055	HARRISBURG SCHOOL DISTRICT/W	YATT			
		45-4055-27101	Revenue		2002	\$0.01
		45-4055-27102	Interest Revenue		2002	\$0.03
				Fund	l Total:	\$0.04
	45-4155	HARRISBURG SCHOOL DISTRICT				
		45-4155-27101	Revenue		2018	\$194.35
					2017	\$40.22
					2016	\$34.07
					2015	\$32.50
					2014	(\$0.10)
					2013	\$0.41
					2012	\$0.46
					2011	\$0.40
					2010	\$0.18
					2009	\$0.13
					2007	\$0.01
					2005	\$0.01
					2002	\$0.17
		45-4155-27102	Interest Revenue		2018	\$7.46
					2017	\$6.41
					2016	\$8.96
					2015	\$12.56
					2014	(\$0.01)
					2013	\$0.26
					2012	\$0.34
					2011	\$0.34
					2010	\$0.17
					2009	\$0.13
					2007	\$0.01
					2005	\$0.02
		45 4455 07400	B (11 / 15		2002	\$0.32
		45-4155-27103	Refund Interest Revenue		2019	(\$0.55)
				Fund	l Total:	\$339.23
				Distric	t Total:	\$339.27
				Totals by Year:	2019	(\$0.55)
					2018	\$201.81
					2017	\$46.63
					2016	\$43.03
					2015	\$45.06
					2014	(\$0.11)
					2013	\$0.67
					2012	\$0.80
					2012	\$0.74
					2010	\$0.35
					2009	\$0.26
					2007	\$0.02
					2005	\$0.03
					2002	\$0.53



District	Fund	Account	Description		Year	Period Revenue
JUNCTIO		SCHOOL DISTRICT 69				
	45-4069	JUNCTION CITY SC	HOOL DISTRICT 69			
		45-4069-27101	Revenue		2018	\$5,867.30
					2017	\$1,250.22
					2016	\$1,050.11
					2015	\$718.71
					2014	(\$2.22)
					2013	\$8.93
					2012	\$9.51
					2011	\$8.33
					2010	\$3.74
					2009	\$2.79
					2007	\$0.18
					2005	\$0.30
					2002	\$4.25
					1996	\$0.05
		45-4069-27102	Interest Revenue		2018	\$225.37
					2017	\$199.36
					2016	\$275.93
					2015	\$277.62
					2014	(\$0.14)
					2013	\$5.72
					2012	\$6.94
					2011	\$7.01
					2010	\$3.61
					2009	\$2.91
					2007	\$0.22
					2005	\$0.45
					2002	\$7.90
					1996	\$0.13
		45-4069-27103	Refund Interest Revenue		2019	(\$15.36)
				Fund	l Total:	\$9,919.87
				District	t Total:	\$9,919.87
				Totals by Year:	2019	(\$15.36)
					2018	\$6,092.67
					2017	\$1,449.58
					2016	\$1,326.04
					2015	\$996.33
					2014	(\$2.36)
					2013	\$14.65
					2012	\$16.45
					2011	\$15.34
					2010	\$7.35
					2009	\$5.70
					2007	\$0.40
					2005	\$0.75
					2002	\$12.15
					1996	\$0.18

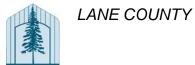


District	Fund	Account	Description		Year	Period Revenue
LANE CO	OMMUNI	TY COLLEGE				
	48-4180	LANE COMMUNITY COLLEGE				
		48-4180-27101	Revenue		2018	\$23,267.75
					2017	\$4,975.26
					2016	\$4,152.01
					2015	\$3,757.85
					2014	(\$12.21)
					2013	\$50.61
					2012	\$54.17
					2011	\$48.17
					2010	\$21.12
					2009	\$15.73
					2007	\$0.97
					2005	\$1.78
					2002	\$19.07
					1996	\$0.22
		48-4180-27102	Interest Revenue		2018	\$893.81
					2017	\$793.32
					2016	\$1,091.00
					2015	\$1,451.51
					2014	(\$0.77)
					2013	\$32.45
					2012	\$39.52
					2011	\$40.58
					2010	\$20.38
					2009	\$16.41
					2007	\$1.22
					2005	\$2.65
					2002	\$35.47
		49 4490 27402	Defund Interest Devenue		1996	\$0.57
		48-4180-27103	Refund Interest Revenue		2019	(\$66.20)
				Fund	l Total:	\$40,704.42
				Distric	t Total:	\$40,704.42
				Totals by Year:	2019	(\$66.20)
					2018	\$24,161.56
					2017	\$5,768.58
					2016	\$5,243.01
					2015	\$5,209.36
					2014	(\$12.98)
					2013	\$83.06
					2012	\$93.69
					2011	\$88.75
					2010	\$41.50
					2009	\$32.14
					2007	\$2.19
					2007	\$4.43
					2003	\$54.54
					1996	\$0.79
					1990	\$0.79



Run: 7/3/2019 3:53:04 PM

District	Fund	Account	Description		Year	Period Revenue
LANE E	DUCATIO	N SERVICE DISTRICT				
	05-0000	LANE EDUCATION SERV	VICE DISTRICT			
		05-0000-27101	Revenue	:	2018	\$6,103.12
				:	2017	\$1,302.51
				:	2016	\$1,091.93
					2015	\$1,014.99
					2014	(\$3.14)
					2013	\$12.92
					2012	\$13.83
					2011	\$12.12
					2010	\$5.44
					2009	\$4.09
					2007	\$0.26
					2005	\$0.45
					2002	\$4.77
					1996	\$0.06
		05-0000-27102	Interest Revenue		2018	\$234.45
					2017	\$207.68
					2016	\$286.93
					2015	\$392.05
					2014	(\$0.20)
					2013	\$8.27
					2012	\$10.09
					2011	\$10.22
					2010	\$5.25
					2009	\$4.27
					2007	\$0.33
					2005	\$0.67
					2002	\$8.88
		05.0000.07400	B (11 / 15		1996	\$0.15
		05-0000-27103	Refund Interest Revenue		2019	(\$17.51)
				Fund '	Total:	\$10,714.88
				District '	Total:	\$10,714.88
				Totals by Year:	2019	(\$17.51)
					2018	\$6,337.57
					2017	\$1,510.19
					2016	\$1,378.86
					2015	\$1,407.04
					2014	(\$3.34)
					2013	\$21.19
					2012	\$23.92
					2011	\$22.34
					2010	\$10.69
					2009	\$8.36
					2009	\$0.59
					2005	\$1.12
					2002	\$13.65
					1996	\$0.21



District	Fund	Account	Description	Year	Period Revenue			
LINCOL	N COUN	TY SCHOOL DISTRICT 143						
	45-4143 LINCOLN COUNTY SCHOOL DISTRICT							
		45-4143-27101	Revenue	2018	\$206.96			
				2017	\$44.27			
				2016	\$37.41			
				2015	\$35.39			
				2014	(\$0.12)			
				2013	\$0.44			
				2012	\$0.48			
				2011	\$0.46			
				2010	\$0.21			
				2009	\$0.15			
				2007	\$0.01			
				2005	\$0.02			
				2002	\$0.16			
		45-4143-27102	Interest Revenue	2018	\$7.95			
				2017	\$7.07			
				2016	\$9.82			
				2015	\$13.67			
				2014	(\$0.01)			
				2013	\$0.29			
				2012	\$0.35			
				2011	\$0.39			
				2010	\$0.20			
				2009	\$0.16			
				2007	\$0.01			
				2005	\$0.02			
				2002	\$0.29			
				1996	\$0.01			
		45-4143-27103	Refund Interest Revenue	2019	(\$0.60)			
				Fund Total:	\$365.46			
	45-416	5 LINCOLN COUNTY SCHO	OOL DISTRICT 165					
		45-4165-27101	Revenue	2002	\$0.02			
		45-4165-27102	Interest Revenue	2002	\$0.04			
				Fund Total:	\$0.06			



LANE COUNTY

Fund Revenue Distribution For Period From 06-16-2019 To 06-30-2019

District Fund Account Description Year **Period Revenue** \$365.52 **District Total:** 2019 Totals by Year: (\$0.60)2018 \$214.91 2017 \$51.34 2016 \$47.23 2015 \$49.06 2014 (\$0.13)2013 \$0.73 2012 \$0.83 2011 \$0.85 2010 \$0.41 2009 \$0.31 \$0.02 2007 2005 \$0.04

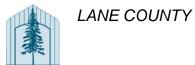
2002

1996

\$0.51

\$0.01

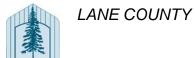
Page 2



District	Fund	Account	Description		Year	Period Revenue
LINN-BE	NTON-L	INCOLN ESD				
	45-417					
		45-4170-27101	Revenue		2018	\$24.85
					2017	\$5.34
					2016	\$4.49
					2015	\$4.24
					2014	(\$0.01)
					2013	\$0.05
					2012	\$0.05
					2011	\$0.05
					2010	\$0.02
					2009	\$0.01
					2002	\$0.02
		45-4170-27102	Interest Revenue		2018	\$0.96
					2017	\$0.85
					2016	\$1.19
					2015	\$1.65
					2013	\$0.03
					2012	\$0.04
					2011	\$0.04
					2010	\$0.02
					2009	\$0.02
			5 () ()		2002	\$0.04
		45-4170-27103	Refund Interest Revenue		2019	(\$0.07)
				Fund	d Total:	\$43.88
				Distric	t Total:	\$43.88
				Totals by Year:	2019	(\$0.07)
					2018	\$25.81
					2017	\$6.19
					2016	\$5.68
					2015	\$5.89
					2014	(\$0.01)
					2013	\$0.08
					2012	\$0.09
					2012	\$0.09
					2011	\$0.04
						\$0.04
					2009	φ0.03

\$0.06

2002




District Fund	Account	Description	Yea	ar Period Revenue
LOWELL SCHOOL	OL DISTRICT 71			
45-407 ²	1 LOWELL SCHOOL DISTRICT 71			
	45-4071-27101	Revenue	201	8 \$1,193.09
			201	
			201	
			201	5 \$153.09
			201	(\$0.46)
			201	\$1.91
			201	2 \$2.16
			201	
			201	
			200	
			200	
			200	
			200	
			199	
	45-4071-27102	Interest Revenue	201	8 \$45.84
			201	7 \$33.51
			201	
			201	
			201	
			201	
			201	
			201	
			201	
			200	
			200	
			200	
			200	
			199	
	45-4071-27103	Refund Interest Revenue	201	(\$3.10)
			Fund Tot	al: \$1,918.28
			District Tot	al: \$1,918.28
			Totals by Year: 201	9 (\$3.10)
			201	
			201	
			201	
			201	
			201	
			201	
			201	
			201	
			201	
			200	
			200	
			200	
			200	
			199	96 \$0.03



District	Fund	Account	Description	Year	Period Revenue
MAPLET	TON SCH	OOL DISTRICT 32			
	45-4032	MAPLETON SCHOOL DISTRICT 32			
		45-4032-27101	Revenue	2018	\$713.62
				2017	\$153.65
				2016	\$128.69
				2015	\$93.26
				2014	
				2013	
				2012	
				2011	\$1.15
				2010	
				2009	
				2007	
				2005	
				2002	
				1996	
		45-4032-27102	Interest Revenue	2018	
				2017	
				2016	
				2015	
				2014	
				2013	
				2012	
				2011	\$0.97
				2010	
				2009	
				2007	
				2005	
				2002	
				1996	
		45-4032-27103	Refund Interest Revenue	2019	(\$1.92)
				Fund Total	\$1,218.68
				District Total	: \$1,218.68
				Totals by Year: 2019	(\$1.92)
				2018	
				2017	
				2016	
				2015	
				2014	
				2013	
				2012	
				2012	\$2.12
				2010	
				2009	
				2007	
				2005	
				2002	
				1996	\$0.03



District	Fund	Account	Description		Year	Period Revenue
MARCO	LA SCHO	OL DISTRICT 79J				_
	45-4079	MARCOLA SCHOOL DISTRICT 79J				
		45-4079-27101	Revenue		2018	\$1,055.32
					2017	\$224.28
					2016	\$189.52
					2015	\$174.92
					2014	(\$0.37)
					2013	\$1.51
					2012	\$1.62
					2011	\$1.40
					2010	\$0.63
					2009	\$0.45
					2007	\$0.03
					2005	\$0.05
					2002	\$0.60
					1996	\$0.01
		45-4079-27102	Interest Revenue		2018	\$40.54
					2017	\$35.76
					2016	\$49.80
					2015	\$67.57
					2014	(\$0.03)
					2013	\$0.96
					2012	\$1.19
					2011	\$1.18
					2010	\$0.61
					2009	\$0.48
					2007	\$0.04
					2005	\$0.08
					2002	\$1.11
					1996	\$0.02
		45-4079-27103	Refund Interest Revenue		2019	(\$3.03)
				Fund	d Total:	\$1,846.25
				Distric	t Total:	\$1,846.25
				Totals by Year:	2019	(\$3.03)
					2018	\$1,095.86
					2017	\$260.04
					2016	\$239.32
					2015	\$242.49
					2014	(\$0.40)
					2013	\$2.47
					2012	\$2.81
					2011	\$2.58
					2010	\$1.24
					2009	\$0.93
					2007	\$0.07
					2005	\$0.13
					2002	\$1.71
					1996	\$0.03




District	Fund	Account	Description		Year	Period Revenue
MCKEN		OOL DISTRICT 68				
	45-4068	MCKENZIE SCHOOL DISTRICT 68				
		45-4068-27101	Revenue		2018	\$1,524.46
					2017	\$325.51
					2016	\$394.43
					2015	\$367.30
					2014	(\$1.15)
					2013	\$4.80
					2012	\$5.20
					2011	\$4.41
					2010	\$1.98
					2009	\$1.46
					2007	\$0.09
					2005	\$0.16
					2002	\$1.87
					1996	\$0.01
		45-4068-27102	Interest Revenue		2018	\$58.54
					2017	\$51.91
					2016	\$103.65
					2015	\$141.87
					2014	(\$0.07)
					2013	\$3.08
					2012	\$3.80
					2011	\$3.71
					2010	\$1.91
					2009	\$1.52
					2007	\$0.12
					2005	\$0.25
					2002	\$3.48
		45 4000 07400	Defendable and Develope		1996	\$0.04
		45-4068-27103	Refund Interest Revenue		2019	(\$5.03)
				Fund	Total:	\$2,999.31
				District	Total:	\$2,999.31
				Totals by Year:	2019	(\$5.03)
					2018	\$1,583.00
					2017	\$377.42
					2016	\$498.08
					2015	\$509.17
					2014	(\$1.22)
					2013	\$7.88
					2012	\$9.00
					2011	\$8.12
					2010	\$3.89
					2009	\$2.98
					2003	\$0.21
					2007	\$0.41
					2003	\$5.35
					1996	\$0.05

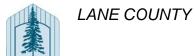


LANE COUNTY

2017 \$11	District	Fund	Account	Description	Υ	′ ear	Period Revenue
45-4102-27101 Revenue 2018 \$80 2017 \$11	MONRO	E SCHO	OL DISTRICT 1J				
2017 \$11 2016 \$39 2015 \$88 2014 (\$0 2013 \$0 2012 \$0 2010 \$0 2010 \$0 2010 \$0 2010 \$0 2010 \$0 2010 \$0 2010 \$0 2010 \$0 2010 \$0 2010 \$0 2010 \$0 2010 \$0 2010 \$0 2010 \$0 2010 \$0 2010 \$0 2017 \$11 \$0 2017 \$11 \$0 2016 \$2 2015 \$33 2013 \$0 2012 \$0 2010 \$0		45-4102	MONROE SCHOOL DISTRICT 1J				
2016 \$9 2015 \$8 2014 \$0 2013 \$0 2012 \$0 2011 \$0 2010 \$0 2010 \$0 2010 \$0 2010 \$0 2010 \$0 2009 \$0 2002 \$0 2002 \$0 2016 \$2 2017 \$1 2016 \$2 2015 \$3 2013 \$0 2015 \$3 2013 \$0 2015 \$3 2013 \$0 2015 \$3 2013 \$0 2015 \$3 2013 \$0 2015 \$3 2013 \$0 2011 \$0 2010 \$0 2009 \$0 30 2010 \$12 2010 \$12 2010 \$12 2010 \$11 2015 \$11 2015 \$11 2015 \$11 2015 \$11 2015 \$11 2015 \$11 2015 \$11 2015 \$11 2015 \$11 2015 \$11 2015 \$11 2015 \$11 2015 \$11 2015 \$11 2015 \$11 2015 \$11 2015 \$11 2015 \$11 2015 \$11 2016 \$11 2015 \$11 2016 \$11 2015 \$11 2016			45-4102-27101	Revenue	2	2018	\$80.11
2015 \$8 2014 \$(50) 2013 \$0 \$0 2012 \$0 2011 \$0 2011 \$0 2019 \$0 2009 \$					2	2017	\$11.01
2014 (\$0 2013 \$0 2012 \$0 2011 \$0 2011 \$0 2010 \$0 2009 \$0 2002 \$0 2002 \$0 2002 \$0 2018 \$3 2016 \$2 2016 \$2 2016 \$2 2016 \$3 2015 \$3 2013 \$0 2010 \$0 2012 \$0 2016 \$2 2016 \$2 2016 \$3 2011 \$0 2010 \$0 2012 \$0 2012 \$0 2012 \$0 2013 \$0 2012 \$0 2011 \$0 2010 \$0 2010 \$0 2010 \$0 2009 \$0 2005 \$0 2002 \$0 2002 \$0 2002 \$0 2002 \$0 2005 \$0 2002 \$0 2002 \$0 2005 \$0 2002 \$0 2005 \$0 2002 \$0 2005 \$0 2002 \$0 2005 \$0 2002 \$0 2005 \$0 2002 \$0 2005 \$0 2002 \$0 2005 \$0 2005 \$0 2002 \$0 2005 \$0 2002 \$0 2005 \$0 2002 \$0 2005 \$0 2002 \$0 2005 \$0 2002 \$0 2005 \$0 2006 \$1 2010 \$12 2010 \$12 2010 \$12 2010 \$12 2011 \$12 2016 \$11 2016 \$11 2016 \$11 2016 \$11 2016 \$11 2016 \$11 2016 \$11 2016 \$11 2016 \$11 2016 \$11 2016 \$11					2	2016	\$9.36
2013 \$0 2012 \$0 2011 \$0 2010 \$0 2009 \$0 2009 \$0 2002 \$0 2002 \$0 2007 \$1 2016 \$2 2015 \$3 2013 \$0 2016 \$2 2017 \$1 2016 \$2 2015 \$3 2013 \$0 2012 \$0 2015 \$3 2013 \$0 2012 \$0 2011 \$0 2011 \$0 2011 \$0 2010 \$0 2011 \$0 2010 \$0 2009 \$0 2000 \$0 2000 \$0 2000 \$0 2000 \$0 2000 \$0 2000 \$0 2000 \$0 2000 \$0 2000 \$0 2000 \$0 2000 \$0 2000 \$0 2000 \$0 2000 \$0 2000 \$0 2000 \$0 2001 \$0 2002 \$0 2005 \$0 2006 \$1 2016 \$11 2016 \$11 2016 \$11 2016 \$11 2016 \$11 2016 \$11 2014 \$0 2014 \$0 2014 \$0 2014 \$0 2014 \$0 2014 \$0 2014 \$0 2014 \$0 2014 \$0 2014 \$0 2014 \$0 2014 \$0 2014 \$0 2015 \$11 2014 \$0 2014 \$0 2015 \$11 2014 \$0 2015 \$11 2014 \$0 2016 \$11 2014 \$0 2016 \$11 2014 \$0 2016 \$11 2014 \$0 2016 \$11 2014 \$0 2016 \$11 2014 \$0 2016 \$11 2014 \$0 2016 \$11 201							\$8.59
2012 \$0 2011 \$0 2010 \$0 2009 \$0 2002 \$0 45-4102-27102 Interest Revenue 2018 \$3 2017 \$1 2016 \$2 2012 \$0 2017 \$1 2016 \$2 2012 \$0 2011 \$0 2012 \$0 2011 \$0 2011 \$0 2011 \$0 2011 \$0 2011 \$0 2011 \$0 2010 \$0 2009 \$0 2005 \$0 2005 \$0 2005 \$0 2005 \$0 2005 \$0 2005 \$0 2005 \$0 2005 \$0 2005 \$0 2005 \$0 2005 \$0 2005 \$0 2005 \$0 2005 \$0 2005 \$0 2005 \$0 2005 \$0 2007 \$1 2016 \$11 2017 \$12 2018 \$10 201							(\$0.03)
2011 \$0,							\$0.11
2010 \$00							\$0.12
1009 \$002 \$002 \$002 \$002 \$002 \$002 \$002 \$002 \$002 \$002 \$002 \$002 \$003 \$003 \$003 \$003 \$003 \$004 \$006 \$005							\$0.11
A5-4102-27102 Interest Revenue 2018 \$3 \$3 \$2017 \$11 \$2016 \$2 \$2015 \$3 \$2012 \$3 \$3 \$2012 \$3 \$3 \$3 \$3 \$3 \$3 \$3 \$							\$0.05
A5-4102-27102 Interest Revenue 2018 \$3 2017 \$1 2016 \$2 2015 \$3 2013 \$0 2012 \$0 2014 \$1 2016 \$2 2015 \$3 2013 \$0 2012 \$0 2014 \$0 2016 \$1 2016							\$0.03
2017 \$1. 2016 \$2. 2015 \$3. \$3. 2013 \$3. 2012 \$3. 2012 \$3. 2011 \$3. 2011 \$3. 2010 \$3. 2010 \$3. 2009 \$3. 2005 \$3. 2005 \$3. 2002 \$3. 2002 \$3. 2002 \$3. 2002 \$3. 2002 \$3. 2014 \$3. 2015 \$3. 2016 \$3. 2016 \$3. 2015 \$3. 2015 \$3. 2015 \$3. 2015 \$3. 2015 \$3. 2015 \$3. 2015 \$3. 2014 \$3. 2014 \$3. 2014 \$3. 2013 \$3. \$							\$0.06
2016 \$2 2015 \$3 \$3 2013 \$0 2012 \$0 \$0 \$2 \$0 \$0			45-4102-27102	Interest Revenue			\$3.09
2015 \$3 \$3 \$0 \$2012 \$0 \$2011 \$0 \$2011 \$0 \$2010 \$0 \$2009 \$0 \$2005 \$0 \$2002 \$0 \$2002 \$0 \$0 \$							\$1.75
2013 \$0, 2012 \$0, 2011 \$0, 2010 \$0, 2009 \$0, 2005 \$0, 2005 \$0, 2005 \$0, 2002 \$0, 2002 \$0, 2002 \$0, 2002 \$0, 2002 \$0, 2002 \$0, 2002 \$0, 2002 \$0, 2002 \$0, 2002 \$0, 2002 \$0, 2002 \$0, 2002 \$0, 2002 \$0, 2002 \$0, 2004 \$0, 2015 \$11, 2015 \$11, 2014 \$0, 2014 \$0, 2014 \$0, 2014 \$0, 2014 \$0, 2015 \$11, 2014 \$0, 2014 \$0, 2015 \$11, 2014 \$0, 2015 \$11, 2014 \$0, 2014 \$0, 2015 \$11, 2014 \$0, 2015 \$11, 2014 \$0, 2014 \$0, 2015 \$11, 2014 \$0, 2015 \$11							\$2.47
2012 \$0 2011 \$0 2010 \$0 2009 \$0 2005 \$0 2002 \$0 2002 \$0 2002 \$0 2002 \$0 2002 \$0 2003 \$0 2004 \$0 2005 \$0 2006 \$0 2007 \$12 2018 \$83 2017 \$12 2016 \$11 2015 \$11 2014 \$0 2013 \$0 2017 \$12 2014 \$0 2013 \$0 2018 \$0 2019 \$0 2019 \$0 2019 \$0 2010 \$							\$3.32
2011 \$0 \$0 \$0 \$0 \$0 \$0 \$0							\$0.07 \$0.09
2010 \$0.009 \$0.000 \$0.0000							\$0.09 \$0.09
Second S							\$0.05
A5-4102-27103 Refund Interest Revenue 2005 2002 \$0 \$0 \$0 \$0 \$0 \$0							\$0.03
A5-4102-27103 Refund Interest Revenue 2002 \$0 (\$0 \$0 \$0 \$0 \$0 \$0 \$							\$0.01
A5-4102-27103 Refund Interest Revenue 2019 (\$0							\$0.12
Totals by Year: 2019 (\$0.0000) Totals by Year: 2019 (\$0.0000) 2018 \$83.000 2017 \$12.000 2016 \$11.000 2015 \$11.000 2014 (\$0.0000) 2013 \$0.0000 \$0.00000 \$0.00000000000000000000000000000000000			45-4102-27103	Refund Interest Revenue			(\$0.19)
Totals by Year: 2019 (\$0.2018 \$83.2017 \$11.2016 \$11.2015 \$11.2014 (\$0.2014 \$0.2013 \$0.2013 \$0.2013					Fund T	Total:	\$120.43
2018 \$83 2017 \$12 2016 \$11 2015 \$11 2014 (\$0 2013 \$0					District T	Total:	\$120.43
2018 \$83 2017 \$12 2016 \$11 2015 \$11 2014 (\$0 2013 \$0					Totals by Year: 2	2019	(\$0.19)
2017 \$12 2016 \$11. 2015 \$11. 2014 (\$0 2013 \$0.							\$83.20
2016 \$11. 2015 \$11. 2014 (\$0. 2013 \$0.							\$12.76
2015 \$11. 2014 (\$0. 2013 \$0.							\$11.83
2014 (\$0. 2013 \$0.							\$11.91
2013 \$0							(\$0.03)
							\$0.18
2012 ψ0							\$0.21
							\$0.20
							\$0.10
							\$0.07
							\$0.07
							\$0.18



District	Fund	Account	Description	Year	Period Revenue
OAKRID	GE SCH	OOL DISTRICT 76			
	45-4076	OAKRIDGE SCHOOL DISTRICT 76			
		45-4076-27101	Revenue	2018	\$1,294.32
				2017	\$281.28
				2016	\$239.67
				2015	\$219.13
				2014	(\$0.67)
				2013	\$2.80
				2012	\$3.07
				2011	\$2.49
				2010	\$1.11
				2009	\$0.97
				2007	\$0.06
				2005	\$0.10
				2002	\$1.20
				1996	\$0.01
		45-4076-27102	Interest Revenue	2018	\$49.71
				2017	\$44.84
				2016	\$62.98
				2015	\$84.66
				2014	(\$0.05)
				2013	\$1.80
				2012	\$2.24
				2011	\$2.10
				2010	\$1.07
				2009	\$1.02
				2007	\$0.08 \$0.45
				2005 2002	\$0.15 \$2.24
					\$0.03
		45-4076-27103	Refund Interest Revenue	1996 2019	(\$3.76)
				Fund Total	
				District Total	\$2,294.65
				Totals by Year: 2019	(\$3.76)
				2018	\$1,344.03
				2017	
				2016	\$302.65
				2015	\$303.79
				2014	(\$0.72)
				2013	\$4.60
				2012	\$5.31
				2011	\$4.59
				2010	\$2.18
				2009	\$1.99
				2009	\$0.14
				2005	\$0.25
				2002	\$3.44
				1996	\$0.04



District	Fund	Account	Description		Year	Period Revenue
PLEASA	NT HILL	SCHOOL DISTRICT 1				
	45-4001	PLEASANT HILL SCHOOL DISTRICT	1			
		45-4001-27101	Revenue		2018	\$3,643.47
					2017	\$765.02
					2016	\$638.11
					2015	\$584.12
					2014	(\$1.74)
					2013	\$7.15
					2012	\$7.63
					2011	\$6.72
					2010	\$3.15
					2009	\$2.48
					2007	\$0.16
					2005	\$0.29
					2002	\$2.82
					1996	\$0.02
		45-4001-27102	Interest Revenue		2018	\$139.95
					2017	\$121.98
					2016	\$167.65
					2015	\$225.64
					2014	(\$0.11)
					2013	\$4.59
					2012	\$5.57
					2011	\$5.67
					2010	\$3.04
					2009	\$2.57
					2007	\$0.19
					2005	\$0.43
					2002	\$5.25
					1996	\$0.06
		45-4001-27103	Refund Interest Revenue		2019	(\$10.30)
				Fund	Total:	\$6,331.58
				District	Total:	\$6,331.58
				Totals by Year:	2019	(\$10.30)
					2018	\$3,783.42
					2017	\$887.00
					2016	\$805.76
					2015	\$809.76
					2014	(\$1.85)
					2013	\$11.74
					2012	
						\$13.20 \$13.20
					2011	\$12.39
					2010	\$6.19
					2009	\$5.05
					2007	\$0.35
					2005	\$0.72
					2002	\$8.07
					1996	\$0.08



District	Fund	Account	Description		Year	Period Revenue
SIUSLAW	v schoo	OL DISTRICT 97J				_
	45-4097	SIUSLAW SCHOOL DISTRICT 97J				
		45-4097-27101	Revenue		2018	\$8,489.78
					2017	\$1,836.37
					2016	\$1,541.53
					2015	\$1,422.48
					2014	(\$4.44)
					2013	\$18.65
					2012	\$20.09
					2011	\$17.89
					2010	\$8.44
					2009	\$6.19
					2007	\$0.35
					2005	\$0.60
					2002	\$6.49
					1996	\$0.07
		45-4097-27102	Interest Revenue		2018	\$326.11
					2017	\$292.83
					2016	\$405.06
					2015	\$549.44
					2014	(\$0.28)
					2013	\$11.95
					2012	\$14.66
					2011	\$15.06
					2010	\$8.14
					2009	\$6.46
					2007	\$0.43
					2005	\$0.90
					2002	\$12.08
					1996	\$0.17
		45-4097-27103	Refund Interest Revenue		2019	(\$24.50)
				Fund	l Total:	\$14,983.00
				District	Total:	\$14,983.00
				Totals by Year:	2019	(\$24.50)
					2018	\$8,815.89
					2017	\$2,129.20
					2016	\$1,946.59
					2015	\$1,971.92
					2014	(\$4.72)
					2013	\$30.60
					2012	\$34.75
					2012	\$32.95
					2010	\$16.58
					2009	\$12.65
					2007	\$0.78
					2005	\$1.50
					2002	\$18.57
					1996	\$0.24



District	Fund	Account	Description		Year	Period Revenue
SOUTH	LANE SC	HOOL DISTRICT 45J				
	45-4045	SOUTH LANE SCHOOL DISTRICT 45	J			
		45-4045-27101	Revenue		2018	\$8,294.68
					2017	\$1,789.31
					2016	\$1,569.17
					2015	\$1,302.68
					2014	(\$4.03)
					2013	\$17.38
					2012	\$18.05
					2011	\$16.23
					2010	\$7.41
					2009	\$5.49
					2007	\$0.35
					2005	\$0.61
					2002	\$6.66
					1996	\$0.06
		45-4045-27102	Interest Revenue		2018	\$318.62
					2017	\$285.29
					2016	\$412.32
					2015	\$503.18
					2014	(\$0.26)
					2013	\$11.15
					2012	\$13.16
					2011	\$13.67
					2010	\$7.15
					2009	\$5.73
					2007	\$0.44
					2005	\$0.91
					2002	\$12.39
		45 4045 07400	B (11) 1B		1996	\$0.15
		45-4045-27103	Refund Interest Revenue		2019	(\$23.50)
				Fund	l Total:	\$14,584.45
				Distric	t Total:	\$14,584.45
				Totals by Year:	2019	(\$23.50)
					2018	\$8,613.30
					2017	\$2,074.60
					2016	\$1,981.49
					2015	\$1,805.86
					2014	(\$4.29)
					2013	\$28.53
					2012	\$31.21
					2011	\$29.90
					2010	\$14.56
					2009	\$11.22
					2009	\$0.79
					2005	\$1.52
					2002	\$19.05
					1996	\$0.21



District	Fund	Account	Description		Year	Period Revenue
SPRING	FIELD SC	CHOOL DISTRICT 19				_
	45-4019	SPRINGFIELD SCHOOL DISTRICT 19				
		45-4019-27101	Revenue		2018	\$27,841.41
					2017	\$6,031.04
					2016	\$5,087.15
					2015	\$4,656.54
					2014	(\$14.33)
					2013	\$57.62
					2012	\$62.64
					2011	\$55.33
					2010	\$24.37
					2009	\$18.01
					2007	\$1.15
					2005	\$1.99
					2002	\$21.26
					1996	\$0.29
		45-4019-27102	Interest Revenue		2018	\$1,069.47
					2017	\$961.65
					2016	\$1,336.69
					2015	\$1,798.63
					2014	(\$0.90)
					2013	\$36.94
					2012	\$45.71
					2011	\$46.60
					2010	\$23.52
					2009	\$18.79
					2007	\$1.45
					2005	\$2.95
					2002	\$39.54
					1996	\$0.74
		45-4019-27103	Refund Interest Revenue		2019	(\$80.05)
				Fund	l Total:	\$49,146.20
				District	Total:	\$49,146.20
				Totals by Year:	2019	(\$80.05)
					2018	\$28,910.88
					2017	\$6,992.69
					2016	\$6,423.84
					2015	\$6,455.17
					2014	(\$15.23)
					2013	\$94.56
					2012	\$108.35
					2011	\$101.93
					2010	\$47.89
					2009	\$36.80
					2007	\$2.60
					2005	\$4.94
					2002	\$60.80
					1996	\$1.03



LANE COUNTY

Fund Revenue Distribution For Period

From 06-16-2019 To 06-30-2019


District Fund	Account	Description	Year	Period Revenue
LANE COUNTY I	METROPOLITAN WW SER DISTICT			_
81-810	1 LC METROPOLITAN WW SERVICE D	DISTRICT		
	81-8101-27101	Revenue	1996	\$0.04
	81-8101-27102	Interest Revenue	1996	\$0.06
			Fund Total:	\$0.10
			District Total:	\$0.10
			Totals by Year: 1996	\$0.10



District	Fund	Account	Description		Year	Period Revenue
PORT O	F SIUSLA	AW				
	75-0000	PORT OF SIUSLAW				
		75-0000-27101	Revenue		2018	\$268.53
					2017	\$57.80
					2016	\$49.05
					2015	\$45.63
					2014	(\$0.14)
					2013	\$0.60
					2012	\$0.65
					2011	\$0.57
					2010	\$0.25
					2009	\$0.19
					2007	\$0.01
					2005	\$0.02
			-		2002	\$0.21
		75-0000-27102	Interest Revenue		2018	\$6.68
					2017	\$5.96
					2016	\$8.36
					2015	\$11.42
					2014	(\$0.01)
					2013	\$0.25
					2012	\$0.30
					2011	\$0.31
					2010	\$0.15
					2009	\$0.13 \$0.01
					2007 2005	\$0.01 \$0.02
					2003	\$0.02 \$0.26
		75-0000-27103	Refund Interest Revenue		2002	(\$0.78)
				Fund	d Total:	\$456.43
					t Total:	\$456.43
				Totals by Year:	2019	(\$0.78)
					2018	\$275.21
					2017	\$63.76
					2016	\$57.41
					2015	\$57.05
					2014	(\$0.15)
					2013	\$0.85
					2013	\$0.95
					2012	\$0.88
					2010	\$0.40
					2010	\$0.40
					2007	\$0.02
					2005	\$0.04
					2002	\$0.47



District	Fund	Account	Description		Year	Period Revenue
WESTER		AMBULANCE DISTRICT				
	65-0000					
		65-0000-27101	Revenue		2018	\$1,294.50
					2017	\$277.88
					2016	\$234.71
					2015	\$218.74
					2014	(\$0.68)
					2013	\$2.90
					2012	\$3.09
					2011	\$2.00
					2010	\$0.90
					2009	\$0.66
					2007	\$0.03
					2005	\$0.05
					2002	\$0.41
					1996	\$0.01
		65-0000-27102	Interest Revenue		2018	\$32.22
					2017	\$28.72
					2016	\$39.96
					2015	\$54.77
					2014	(\$0.02)
					2013	\$1.21
					2012	\$1.46
					2011	\$1.10
					2010	\$0.56
					2009	\$0.44
					2007	\$0.03
					2005	\$0.05
					2002	\$0.50
					1996	\$0.01
		65-0000-27103	Refund Interest Revenue		2019	(\$3.75)
				Fund	Total:	\$2,192.46
				District	Total:	\$2,192.46
				Totals by Year:	2019	(\$3.75)
				-	2018	\$1,326.72
					2017	\$306.60
					2016	\$274.67
					2015	\$273.51
					2014	(\$0.70)
					2013	\$4.11
					2012	\$4.55
					2012	\$3.10
					2010	\$1.46
					2009	\$1.10
					2007	\$0.06
					2005	\$0.10
					2002	\$0.91
					1996	\$0.02



OREGON	7					
District	Fund	Account	Description		Year	Period Revenue
DEARBO	ORN ISLA	ND WATER CONTROL DISTRICT				_
	68-9010	DEARBORN ISLAND WATER CONTI	ROL DISTRICT			
		68-9010-27101	Revenue		2018	\$4.23
					2017	\$0.95
					2016	\$1.24
					2015	\$1.19
					2013	\$0.02
					2012	\$0.02
					2011	\$0.02
		68-9010-27102	Interest Revenue		2018	\$0.10
					2017	\$0.10
					2016	\$0.22
					2015	\$0.30
					2013	\$0.01
					2012	\$0.01
					2011	\$0.01
		68-9010-27103	Refund Interest Revenue		2019	(\$0.01)
				Fund	d Total:	\$8.41
				Distric	t Total:	\$8.41
				Totals by Year:	2019	(\$0.01)
					2018	\$4.33
					2017	\$1.05
					2016	\$1.46
					2015	\$1.49
					2013	\$0.03
					2012	\$0.03
					2011	\$0.03
						Ψ5.00



LANE COUNTY

Fund Revenue Distribution For Period From 06-16-2019 To 06-30-2019

District	Fund	Account	Description		Year	Period Revenue
DEXTE	R SANITA	RY DISTRICT				
	74-0000	DEXTER SANITARY DISTRICT				
		74-0000-27101	Revenue		2018	\$9.75
					2015	\$1.43
					2014	(\$0.01)
					2013	\$0.03
					2012	\$0.02
					2011	\$0.02
		74-0000-27102	Interest Revenue		2018	\$0.24
					2015	\$0.38
					2013	\$0.01
					2012	\$0.01
					2011	\$0.01
					2002	\$0.01
		74-0000-27103	Refund Interest Revenue		2019	(\$0.03)
				Fund	Total:	\$11.87
				District	Total:	\$11.87
				Totals by Year:	2019	(\$0.03)
					2018	\$9.99
					2015	\$1.81
					2014	(\$0.01)
					2013	\$0.04
					2012	\$0.03
					2011	\$0.03
					-	,

\$0.01

2002



LANE COUNTY

District	Fund	Account	Description		Year	Period Revenue
FERTILE	E DISTRI	CT IMPROVEMENT				
	68-6830	FERTILE DISTRICT IMPROVEMENT				
		68-6830-27101	Revenue		2018	\$1.34
					2017	\$0.30
					2016	\$0.26
					2015	\$0.26
		68-6830-27102	Interest Revenue		2018	\$0.02
					2017	\$0.02
					2016	\$0.04
					2015	\$0.04
				Fund	Total:	\$2.28
				District	Total:	\$2.28
				Totals by Year:	2018	\$1.36
					2017	\$0.32
					2016	\$0.30
					2015	\$0.30



OREGON	-		From 06-16-2019 To 06-30-2019			
District	Fund	Account	Description	Y	'ear	Period Revenue
MSPAR	K COM	MUNITY RELATIONS PROGE	RAM			
	57-0000	M S PARK COMMUNITY	RELATIONS FEE			
		57-0000-27101	Revenue	20	018	\$39.87
					017	\$8.50
					016	\$7.35
					015	\$8.13
					014	(\$0.03)
					013	\$0.11
					012	\$0.13
					011	\$0.11
					010	\$0.05
					009	\$0.04
					005	\$0.01
					002	\$0.07
		57-0000-27102	Interest Revenue		018	\$0.99
					017	\$0.89
					016	\$1.26
					015	\$2.02
					013	\$0.05
					012	\$0.06
					011	\$0.06 \$0.03
					010 009	\$0.03
					009	\$0.02 \$0.01
					003	\$0.09
		57-0000-27103	Refund Interest Revenue		019	(\$0.13)
		37-0000 27 103	Refund Interest Revenue			
				Fund To	otal:	\$69.69
				District To	otal:	\$69.69
				Totals by Year: 20	019	(\$0.13)
				20	018	\$40.86
				20	017	\$9.39
				20	016	\$8.61
				20	015	\$10.15
				20	014	(\$0.03)
				20	013	\$0.16
					012	\$0.19
					011	\$0.17
				I and the second	010	\$0.08
				I and the second	009	\$0.06
				I and the second	005	\$0.02
				I and the second	002	\$0.16
				20	002	φυ. 10



LANE COUNTY

District Fund Account	Description	Year	Period Revenue
NOTI LIGHTING			
64-0000 NOTI LIGHTING			
64-0000-27101	Revenue	2018	\$0.32
		2016	\$0.15
		2015	\$0.14
64-0000-27102	Interest Revenue	2016	\$0.02
		2015	\$0.03
		Fund Total:	\$0.66
		District Total:	\$0.66
		Totals by Year: 2018	\$0.32
		2016	\$0.17
		2015	\$0.17



LANE COUNTY

District	Fund	Account	Description	Υ	ear	Period Revenue
COBURG	G URBAN	RENEWAL DISTRICT				
	50-5006	COBURG URBAN RENEW	AL AGENCY			
		50-5006-27101	Revenue	20	018	\$332.91
				20	017	\$69.77
				20	016	\$57.70
				20	015	\$39.47
				20	014	(\$0.16)
					013	\$0.46
					012	\$0.78
					011	\$0.70
					010	\$0.33
					009	\$0.27
					007	\$0.02
					005	\$0.03
		50-5006-27102	Interest Revenue		018	\$8.28
					017	\$7.21
					016	\$9.82
					015	\$9.87
					014	(\$0.01)
					013	\$0.19
					012	\$0.37
					011	\$0.39
					010	\$0.20
					009	\$0.17
					007	\$0.01
		50 5000 07400	Defined Interest Davison		005	\$0.03
		50-5006-27103	Refund Interest Revenue		019	(\$0.84)
				Fund To	otal:	\$537.97
				District To	otal:	\$537.97
				Totals by Year: 20	019	(\$0.84)
				20	018	\$341.19
				20	017	\$76.98
				20	016	\$67.52
				20	015	\$49.34
				20	014	(\$0.17)
				20	013	\$0.65
					012	\$1.15
					011	\$1.09
					010	\$0.53
					009	\$0.44
					007	\$0.03
					005	\$0.06



LANE COUNTY

Fund Revenue Distribution For Period

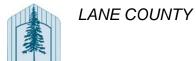
From 06-16-2019 To 06-30-2019

District Fund	Account	Description	Year	Period Revenue
COTTAGE GROV	/E URBAN RENEWAL			_
50-501	1 COTTAGE GROVE URBAN RENEWA	L		
	50-5011-27101	Revenue	2002	\$0.62
	50-5011-27102	Interest Revenue	2002	\$0.75
			Fund Total:	\$1.37
			District Total:	\$1.37
			Totals by Year: 2002	\$1.37

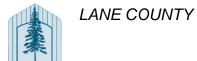


District	Fund	Account	Description		Year	Period Revenue
EUGENE	URBAN	RENEWAL DOWNTOWN				
	50-5031	EUGENE URBAN RENEWAL DOWNT	OWN			
		50-5031-27101	Revenue		2018	\$2,139.46
					2017	\$413.99
					2016	\$359.45
					2015	\$326.95
					2014	(\$1.00)
					2013	\$4.14
					2012	\$4.44
					2011	\$4.13
					2010	\$1.83
					2009	\$1.32
					2007	\$0.09
					2005	\$0.18
					2002	\$2.87
					1996	\$0.04
		50-5031-27102	Interest Revenue		2018	\$53.24
					2017	\$42.78
					2016	\$61.22
					2015	\$81.85
					2014	(\$0.04)
					2013	\$1.72
					2012	\$2.10
					2011	\$2.26
					2010	\$1.14
					2009	\$0.89
					2007	\$0.08
					2005	\$0.17
					2002	\$3.46
					1996	\$0.07
		50-5031-27103	Refund Interest Revenue		2019	(\$5.91)
				Fund	Total:	\$3,502.92
				District	Total:	\$3,502.92
				Totals by Year:	2019	(\$5.91)
				_	2018	\$2,192.70
					2017	\$456.77
					2016	\$420.67
					2015	\$408.80
					2014	(\$1.04)
					2013	\$5.86
					2012	\$6.54
					2012	\$6.39
					2010	\$2.97
					2009	\$2.21
					2007	\$0.17
					2005	\$0.35
					2002	\$6.33
					1996	\$0.11

Page 1



District	Fund	Account	Description	Year	Period Revenue
EUGENE	URBAN	RENEWAL RIVERFRONT			
	50-5033	B EUGENE URBAN RENEWAL RIVERF	RONT		
		50-5033-27101	Revenue	2018	
				2017	
				2016	
				2015	
				2014	
				2013	
				2012	
				2011	
				2010	
				2009	
				2007	
				2005	
				2002	
				1996	
		50-5033-27102	Interest Revenue	2018	
				2017	
				2016	
				2015	
				2014	
				2013	
				2012	
				2011	
				2010	
				2009	
				2007	
				2005	
				2002	
				1996	
		50-5033-27103	Refund Interest Revenue	2019	(\$5.22)
				Fund Tota	\$3,209.18
				District Total	: \$3,209.18
				Totals by Year: 2019	(\$5.22)
				2018	
				2017	\$467.32
				2016	
				2015	
				2014	
				2013	
				2012	
				2012	
				2010	
				2009	
				2007	
				2005	
				2002	
				1996	\$0.03



District	Fund	Account	Description	Year	Period Revenue
SPRING	FIELD E	CONOMIC DEVELOPMENT AGENCY			
	50-5056	S SPRINGFIELD DOWNTOWN URBAN	RENEWAL		
		50-5056-27101	Revenue	2018	\$645.95
				2017	\$99.08
				2016	\$64.29
				2015	\$54.75
				2014	(\$0.20)
				2013	\$0.61
				2012	\$0.37
				2011	\$0.38
				2010	\$0.18
				2009	\$0.17
		50-5056-27102	Interest Revenue	2018	\$16.08
				2017	\$10.24
				2016	\$10.94
				2015	\$13.71
				2014	(\$0.01)
				2013	\$0.25
				2012	\$0.17
				2011	\$0.20
				2010	\$0.11
			54.44	2009	\$0.12
		50-5056-27103	Refund Interest Revenue	2019	(\$1.46)
	F0 F0F7	CLENWOOD LIDDAN DENEWAL		Fund Total:	\$915.93
	50-5057	GLENWOOD URBAN RENEWAL 50-5057-27101	Revenue	2018	\$865.61
		00 0007 27 101	Nevenue	2017	\$169.23
				2016	\$149.34
				2015	\$135.59
				2014	(\$0.42)
				2013	\$1.60
				2012	\$1.72
				2011	\$0.62
				2010	\$0.27
				2009	\$0.22
				2007	\$0.02
				2005	\$0.01
		50-5057-27102	Interest Revenue	2018	\$21.54
				2017	\$17.48
				2016	\$25.44
				2015	\$33.94
				2014	(\$0.02)
				2013	\$0.67
				2012	\$0.81
				2011	\$0.34
				2010	\$0.17
				2009	\$0.15
				2007	\$0.01
				2005	\$0.01
		50-5057-27103	Refund Interest Revenue	2019	(\$2.39)
				Fund Total:	\$1,421.96



District Fund **Period Revenue** Account Description Year \$2,337.89 **District Total:** 2019 Totals by Year: (\$3.85) 2018 \$1,549.18 2017 \$296.03 2016 \$250.01 2015 \$237.99 2014 (\$0.65) 2013 \$3.13 2012 \$3.07

2011

2010

2009

20072005

\$1.54

\$0.73

\$0.66 \$0.03

\$0.02

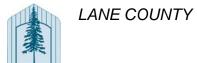


LANE COUNTY

District	Fund	Account	Description		Year	Period Revenue
URBAN	RENEWA	AL AGENCY OF CITY OF FLORENCE				
	50-5043	FLORENCE URBAN RENEWAL				
		50-5043-27101	Revenue		2018	\$436.26
					2017	\$83.22
					2016	\$60.12
					2015	\$52.36
					2014	(\$0.16)
					2013	\$0.64
					2012	\$0.61
					2011	\$0.62
					2010	\$0.26
					2009	\$0.19
		50-5043-27102	Interest Revenue		2018	\$10.86
					2017	\$8.60
					2016	\$10.24
					2015	\$13.09
					2014	(\$0.01)
					2013	\$0.27
					2012	\$0.28
					2011	\$0.34
					2010	\$0.17
		50 50 40 07400	Defendation of Demand		2009	\$0.13
		50-5043-27103	Refund Interest Revenue		2019	(\$1.11)
				Fund	d Total:	\$676.98
				Distric	t Total:	\$676.98
				Totals by Year:	2019	(\$1.11)
					2018	\$447.12
					2017	\$91.82
					2016	\$70.36
					2015	\$65.45
					2014	(\$0.17)
					2013	\$0.91
					2012	\$0.89
					2011	\$0.96
					2010	\$0.43
					2009	\$0.32



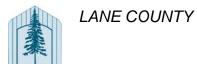
District	Fund	Account	Description	Year	Period Revenue
VENETA	URBAN	RENEWAL AGENCY			
	50-5061	VENETA URBAN RENEWAL AGENCY			
		50-5061-27101	Revenue	2018	\$609.82
				2017	\$127.56
				2016	\$109.93
				2015	\$108.64
				2014	(\$0.36)
				2013	\$1.45
				2012	\$1.58
				2011	\$1.41
				2010	\$0.63
				2009	\$0.49
				2007	\$0.03
				2005	\$0.05
				2002	\$0.49
		50-5061-27102	Interest Revenue	2018	\$15.19
				2017	\$13.18
				2016	\$18.72
				2015	\$27.20
				2014	(\$0.01)
				2013 2012	\$0.61 \$0.75
				2012	\$0.75 \$0.77
				2010	\$0.39
				2009	\$0.33
				2007	\$0.02
				2005	\$0.05
				2002	\$0.59
		50-5061-27103	Refund Interest Revenue	2019	(\$1.79)
				Fund Total:	\$1,037.72
				District Total:	\$1,037.72
				Totals by Year: 2019	(\$1.79)
				2018	\$625.01
				2017	\$140.74
				2016	\$128.65
				2015	\$135.84
				2014	(\$0.37)
				2013	\$2.06
				2012	\$2.33
				2012	\$2.18
				2010	\$1.02
				2009	\$0.82
				2009	\$0.05
				2005	\$0.10
				2002	\$1.08



Fund Revenue Distribution For Period

From 06-16-2019 To 06-30-2019

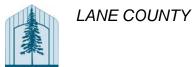
District	Fund	Account	Description		Year	Period Revenue
CRESW	ELL WA	TER CONTROL DISTRICT				
	67-670	7 CRESWELL WATER CONTROL DIST	RICT			
		67-6707-27101	Revenue		2018	\$0.78
					2017	\$0.17
					2016	\$0.15
					2015	\$0.14
		67-6707-27102	Interest Revenue		2016	\$0.02
					2015	\$0.03
				Fund	l Total:	\$1.29
				District	Total:	\$1.29
				Totals by Year:	2018	\$0.78
					2017	\$0.17
					2016	\$0.17
					2015	\$0.17



OREGON	-	110	111 00-10-2019 10 00-30-2019			
District	Fund Acc	count	Description		Year	Period Revenue
JUNCTIO	ON CITY WAT	ER CONTROL-SPECIAL				
	68-6836 J	UNCTION CITY WATER CONTROL -	SPECIAL DISTRICT			
	68-	6836-27101	Revenue		2018	\$32.21
					2017	\$6.84
					2016	\$5.81
					2015	\$5.58
					2014	(\$0.01)
					2013	\$0.05
					2012	\$0.04
					2011	\$0.03
					2010	\$0.02
					2009	\$0.02
					2002	\$0.04
	68-	6836-27102	Interest Revenue		2018	\$0.80
					2017	\$0.72
					2016	\$1.00
					2015	\$1.41
					2013	\$0.02
					2012	\$0.02
					2011	\$0.02
					2010	\$0.01
					2009	\$0.01
					2002	\$0.05
	68-	6836-27103	Refund Interest Revenue		2019	(\$0.09)
				Fund	d Total:	\$54.60
				Distric	t Total:	\$54.60
				Totals by Year:	2019	(\$0.09)
				•	2018	\$33.01
					2017	\$7.56
					2016	\$6.81
					2015	\$6.99
					2014	(\$0.01)
					2013	\$0.07
					2012	\$0.06
					2012	\$0.05
					2011	\$0.03
					2009	\$0.03

\$0.09

2002



Fund Revenue Distribution For Period

From 06-16-2019 To 06-30-2019

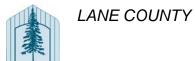
District		Account	Description		Year	Period Revenue
RIVER R	OAD WA	TER CONTROL SUBDISTRICT 1				
	68-6845	RIVER ROAD WATER CONTROL SU	BDISTRICT 1			
		68-6845-27101	Revenue		2018	\$11.16
					2017	\$2.46
					2016	\$2.08
					2015	\$1.94
					2014	(\$0.01)
					2013	\$0.02
					2012	\$0.02
					2011	\$0.02
					2010	\$0.01
		C0 C04F 07400	Interest Devenue		2002	\$0.01 \$0.27
		68-6845-27102	Interest Revenue		2018 2017	\$0.27 \$0.26
					2017	\$0.26 \$0.36
					2015	\$0.48
					2013	\$0.01
					2012	\$0.01
					2011	\$0.01
					2002	\$0.01
		68-6845-27103	Refund Interest Revenue		2019	(\$0.04)
				Fund	Total:	\$19.08
				District	Total:	\$19.08
				Totals by Year:	2019	(\$0.04)
					2018	\$11.43
					2017	\$2.72
					2016	\$2.44
					2015	\$2.42
					2014	(\$0.01)
					2013	\$0.03
					2012	\$0.03
					2011	\$0.03
					2010	\$0.01
					2002	\$0.02



District	_	Account	Description		Year	Period Revenue
BLUE RI	VER WA	TER DISTRICT				
	67-6705	BLUE RIVER WATER DISTRICT				
		67-6705-27101	Revenue		2018	\$19.23
					2017	\$3.85
					2016	\$3.24
					2015	\$3.01
					2014	(\$0.01)
					2013	\$0.04
					2012	\$0.04
					2011	\$0.03
					2010	\$0.02
					2009	\$0.01
					2002	\$0.01
		67-6705-27102	Interest Revenue		2018	\$0.48
					2017	\$0.39
					2016	\$0.54
					2015	\$0.76
					2013	\$0.02
					2012	\$0.02
					2011	\$0.02
					2010	\$0.01
					2009	\$0.01
					2002	\$0.02
		67-6705-27103	Refund Interest Revenue		2019	(\$0.06)
				Fund	d Total:	\$31.68
				Distric	t Total:	\$31.68
				Totals by Year:	2019	(\$0.06)
					2018	\$19.71
					2017	\$4.24
					2016	\$3.78
					2015	\$3.77
					2014	(\$0.01)
					2013	\$0.06
					2012	\$0.06
					2011	\$0.05
					2010	\$0.03
					2009	\$0.02
					2002	\$0.03
					2002	φυ.υδ



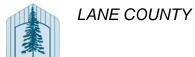
District	Fund	Account	Description		Year	Period Revenue
GLENW	OOD WA	TER DISTRICT				
	67-6710	GLENWOOD WATER DISTRICT				
		67-6710-27101	Revenue		2018	\$154.46
					2017	\$34.35
					2016	\$30.12
					2015	\$29.07
					2014	(\$0.09)
					2013	\$0.41
					2012	\$0.44
					2011	\$0.40
					2010	\$0.18
					2009	\$0.14
					2007	\$0.01
					2005	\$0.02
					2002	\$0.12
		67-6710-27102	Interest Revenue		2018	\$3.83
					2017	\$3.56
					2016	\$5.13
					2015	\$7.27
					2014	(\$0.01)
					2013	\$0.17
					2012	\$0.21
					2011	\$0.21
					2010	\$0.11
					2009	\$0.09
					2007	\$0.01
					2005	\$0.02
					2002	\$0.14
		07.0740.07400	B (11)		1996	\$0.01
		67-6710-27103	Refund Interest Revenue		2019	(\$0.47)
				Fund	l Total:	\$269.91
				District	t Total:	\$269.91
				Totals by Year:	2019	(\$0.47)
					2018	\$158.29
					2017	\$37.91
					2016	\$35.25
					2015	\$36.34
					2014	(\$0.10)
					2013	\$0.58
					2012	\$0.65
					2011	\$0.61
					2010	\$0.29
					2009	\$0.23
					2007	\$0.02
					2005	\$0.04
					2002	\$0.26
					1996	\$0.20
					1330	φυ.υ Ι



Fund Revenue Distribution For Period

From 06-16-2019 To 06-30-2019

District	Fund	Account	Description		Year	Period Revenue
HECETA	WATER	PUD				_
	67-6715	HECETA WATER PUD				
		67-6715-27101	Revenue		2015	\$14.11
					2014	(\$0.04)
					2013	\$0.20
					2012	\$0.23
					2011	\$0.20
					2010	\$0.09
					2009	\$0.07
					2005	\$0.01
					2002	\$0.06
		67-6715-27102	Interest Revenue		2015	\$3.55
					2013	\$0.08
					2012	\$0.11
					2011	\$0.11
					2010	\$0.06
					2009	\$0.05
					2005	\$0.01
		07.0745.07400	Defendation of December		2002	\$0.08
		67-6715-27103	Refund Interest Revenue		2019	(\$0.08)
				Fund	d Total:	\$18.90
				Distric	t Total:	\$18.90
				Totals by Year:	2019	(\$0.08)
					2015	\$17.66
					2014	(\$0.04)
					2013	\$0.28
					2012	\$0.34
					2011	\$0.31
					2010	\$0.15
					2009	\$0.12
					2005	\$0.02
					2002	\$0.14



SUNCTION CITY WATER CONTROL DISTRICT	\$231.73 \$49.39
68-6835-27101 Revenue 2018 2017 2016 2015 2014 2013 2012 2011 2010 2009 2007 2005 2002 68-6835-27102 Interest Revenue 2018 2017 2016 2017 2016 2017 2016 2017 2016 2017 2016 2017 2016 2017 2016 2015 2011 2011 2011 2011 2011	\$49.39
2017 2016 2015 2014 2013 2012 2011 2010 2009 2007 2005 2002 68-6835-27102 Interest Revenue 2018 2017 2016 2017 2016 2017 2016 2017 2016 2017 2016 2017 2016 2017 2016 2017 2018 2017 2018 2017 2018 2019 2019 2010	\$49.39
2016 2015 2014 2014 2013 2012 2012 2011 2010 2009 2009 2007 2005 2002 68-6835-27102 Interest Revenue 2018 2017 2016 2015 2016 2015 2016 2015 2016 2015 2016 2015 2011 2010	
2015 2014 2013 2012 2011 2010 2010 2009 2007 2005 2002 68-6835-27102 Interest Revenue 2018 2017 2016 2015 2014 2013 2012 2014 2013 2012 2011 2010	
2014 2013 2012 2011 2011 2010 2009 2007 2005 2002 68-6835-27102 Interest Revenue 2018 2017 2016 2015 2014 2013 2014 2013 2012 2014 2013 2012 2011 2010	\$39.48
2013 2012 2011 2010 2009 2007 2005 2002 68-6835-27102 Interest Revenue 2018 2017 2016 2015 2014 2013 2012 2011 2010	\$36.49
2012 2011 2010 2009 2007 2005 2002 68-6835-27102 Interest Revenue 2018 2017 2016 2015 2014 2013 2012 2011 2010	(\$0.11)
2011 2010 2009 2007 2005 2002 68-6835-27102 Interest Revenue 2018 2017 2016 2015 2014 2013 2012 2011 2010	\$0.42
2010 2009 2007 2005 2002 68-6835-27102 Interest Revenue 2018 2017 2016 2015 2015 2014 2013 2012 2011 2010	\$0.45
2009 2007 2005 2002 68-6835-27102 Interest Revenue 2018 2017 2016 2015 2014 2013 2012 2011 2010	\$0.43
2007 2005 2002 68-6835-27102 Interest Revenue 2018 2017 2016 2015 2014 2013 2012 2011 2010	\$0.20
2005 2002 68-6835-27102 Interest Revenue 2018 2017 2016 2015 2014 2013 2012 2011 2010	\$0.14
2002 68-6835-27102 Interest Revenue 2018 2017 2016 2015 2014 2013 2012 2011 2010	\$0.01
68-6835-27102 Interest Revenue 2018 2017 2016 2015 2014 2013 2012 2011 2010	\$0.02
2017 2016 2015 2014 2013 2012 2011 2010	\$0.21
2016 2015 2014 2013 2012 2011 2010	\$5.77
2015 2014 2013 2012 2011 2010	\$5.11
2014 2013 2012 2011 2010	\$6.73
2013 2012 2011 2010	\$9.13
2012 2011 2010	(\$0.01)
2011 2010	\$0.18
2010	\$0.22
	\$0.23
2009	\$0.12
	\$0.10
2007	\$0.01
2005	\$0.02
2002	\$0.25
1996	\$0.01
68-6835-27103 Refund Interest Revenue 2019	(\$0.66)
Fund Total:	\$386.07
District Total:	\$386.07
Totals by Year: 2019	(\$0.66)
2018	\$237.50
2017	\$54.50
2016	\$46.21
2015	\$45.62
2013	
	(\$0.12)
2013	\$0.60
2012	\$0.67
2011	\$0.66
2010	\$0.32
2009	\$0.24
2007	\$0.02
2005	\$0.04
2002	Ψ0.07
1996	\$0.46



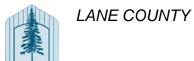
LANE COUNTY

Fund Revenue Distribution For Period From 06-16-2019 To 06-30-2019

OREGON	-		110111 00 10 2013 10 00 30 2013			
District	Fund	Account	Description		Year	Period Revenue
MARCO	LA WATE	ER DISTRICT				
	67-672	MARCOLA WATER DISTRICT				
		67-6725-27101	Revenue		2018	\$10.12
					2017	\$2.13
					2016	\$1.76
					2015	\$1.62
					2013	\$0.02
					2012	\$0.02
					2011	\$0.02
					2010	\$0.01
					2002	\$0.01
		67-6725-27102	Interest Revenue		2018	\$0.27
					2017	\$0.21
					2016	\$0.31
					2015	\$0.40
					2013	\$0.01
					2012	\$0.01
					2011	\$0.01
					2002	\$0.01
		67-6725-27103	Refund Interest Revenue		2019	(\$0.03)
				Fund	d Total:	\$16.91
				Distric	t Total:	\$16.91
				Totals by Year:	2019	(\$0.03)
					2018	\$10.39
					2017	\$2.34
					2016	\$2.07
					2015	\$2.02
					2013	\$0.03
					2012	\$0.03
					2011	\$0.03
					2010	\$0.01
					2010	Ψ0.01

\$0.02

2002




MCKENZIE PALISADES WATER SUPPLY CORP 67-6727 MCKENZIE PALISADES WATER SUPPLY CORP 67-6727-27101 Revenue 2018 \$5.36 \$1.16 2016 \$1.00 2015 \$0.92 2013 \$0.01 2012 \$0.01	District	Fund	Account	Description		Year	Period Revenue
67-6727-27101 Revenue 2018 \$5.36 2017 \$1.16 2016 \$1.00 2015 \$0.92 2013 \$0.01 2012 \$0.01 2011 \$0.01 67-6727-27102 Interest Revenue 2018 \$0.12 2017 \$0.12 2016 \$0.16 2017 \$0.12 2016 \$0.16 2015 \$0.23 2002 \$0.01 67-6727-27103 Refund Interest Revenue 2019 \$9.10 Fund Total: \$9.10 Totals by Year: 2019 \$0.01) 2016 \$1.16 2017 \$1.28 2018 \$5.48 2017 \$1.28 2016 \$1.16 2015 \$1.15 2013 \$0.01 2012 \$0.01	MCKEN	ZIE PALIS	SADES WATER SUPPLY CORP				_
2017 \$1.16 2016 \$1.00 2015 \$0.92 2013 \$0.01 2012 \$0.01 2012 \$0.01 \$0		67-6727	MCKENZIE PALISADES WATER SUP	PLY CORP			
2016 \$1.00 2015 \$0.92 2013 \$0.01 2012 \$0.01 2012 \$0.01 \$0.00 \$			67-6727-27101	Revenue		2018	\$5.36
2015 \$0.92 2013 \$0.01 2012 \$0.01 2011 \$0.00 \$0.00						2017	\$1.16
2013 \$0.01 2012 \$0.01 2011 \$0.01 \$0.01 \$0.01 \$0.01 \$0.01 \$0.01 \$0.01 \$0.01 \$0.01 \$0.01 \$0.01 \$0.01 \$0.01 \$0.01 \$0.01 \$0.00						2016	\$1.00
2012 \$0.01						2015	
Continue						2013	\$0.01
Section Sect						2012	\$0.01
2017 \$0.12 2016 \$0.16 \$0.16 \$0.23 \$0.02 \$0.01 \$0.001 \$0						2011	\$0.01
Control of the second control of the secon			67-6727-27102	Interest Revenue		2018	\$0.12
Refund Interest Revenue 2015 \$0.23 \$0.01 \$0.						-	
Refund Interest Revenue 2002 \$0.01 (\$0.01)						2016	\$0.16
Refund Interest Revenue 2019 (\$0.01)						2015	\$0.23
Fund Total: \$9.10 District Total: \$9.10 Totals by Year: 2019 (\$0.01) 2018 \$5.48 2017 \$1.28 2016 \$1.16 2015 \$1.15 2013 \$0.01 2012 \$0.01 2011 \$0.01						2002	
District Total: \$9.10 Totals by Year: 2019 (\$0.01) 2018 \$5.48 2017 \$1.28 2016 \$1.16 2015 \$1.15 2013 \$0.01 2012 \$0.01 2011 \$0.01			67-6727-27103	Refund Interest Revenue		2019	(\$0.01)
Totals by Year: 2019 (\$0.01) 2018 \$5.48 2017 \$1.28 2016 \$1.16 2015 \$1.15 2013 \$0.01 2012 \$0.01 2011 \$0.01					Fund	l Total:	\$9.10
2018 \$5.48 2017 \$1.28 2016 \$1.16 2015 \$1.15 2013 \$0.01 2012 \$0.01 2011 \$0.01					District	Total:	\$9.10
2017 \$1.28 2016 \$1.16 2015 \$1.15 2013 \$0.01 2012 \$0.01 2011 \$0.01					Totals by Year:	2019	(\$0.01)
2016 \$1.16 2015 \$1.15 2013 \$0.01 2012 \$0.01 2011 \$0.01						2018	\$5.48
2015 \$1.15 2013 \$0.01 2012 \$0.01 2011 \$0.01						2017	\$1.28
2013 \$0.01 2012 \$0.01 2011 \$0.01						2016	\$1.16
2012 \$0.01 2011 \$0.01						2015	\$1.15
2012 \$0.01 2011 \$0.01						2013	\$0.01
2011 \$0.01							
·							
						2002	\$0.01



District	Fund	Account	Description	Ye	ear	Period Revenue
RAINBO	W WATE	R & FIRE DISTRICT				
	67-6735	RAINBOW WATER & FIRE DISTRICT				
		67-6735-27101	Revenue	20	18	\$1,233.39
				20	17	\$270.61
				20	16	\$232.39
				20		\$219.47
				20	14	(\$0.65)
				20		\$2.76
				20		\$2.99
				20		\$2.61
				20		\$1.11
				200		\$0.81
				200		\$0.05
				200		\$0.08
				200		\$0.93
				199		\$0.01
		67-6735-27102	Interest Revenue	20	18	\$30.72
				20		\$27.96
				20		\$39.57
				20		\$54.94
				20		(\$0.03)
				20		\$1.14
				20		\$1.41
				20		\$1.42
				20		\$0.70
				200		\$0.56
				200		\$0.04
				200		\$0.08
				200	002	\$1.12
				199		\$0.02
		67-6735-27103	Refund Interest Revenue	20)19	(\$3.65)
				Fund To	otal:	\$2,122.56
				District To	tal:	\$2,122.56
				Totals by Year: 20	19	(\$3.65)
				20		\$1,264.11
					17	\$298.57
				20		\$271.96
				20		\$274.41
				20		(\$0.68)
				20		\$3.90
				20		\$4.40
				20		\$4.03
				20		\$1.81
				200		\$1.37
				200		\$0.09
				200		\$0.16
				200		\$2.05
				199	96	\$0.03

Page 1



District	Fund	Account	Description	Year	Period Revenue	
RIVER ROAD WATER DISTRICT						
	67-6740	RIVER ROAD WATER DISTRICT				
		67-6740-27101	Revenue	2018	\$848.20	
				2017	\$181.48	
				2016	\$154.41	
				2015	\$143.98	
				2014	(\$0.45)	
				2013	\$1.91	
				2012	\$2.02	
				2011	\$1.75	
				2010	\$0.77	
				2009	\$0.57	
				2007	\$0.04	
				2005	\$0.07	
				2002	\$0.78	
				1996	\$0.01	
		67-6740-27102	Interest Revenue	2018	\$21.11	
				2017	\$18.76	
				2016	\$26.30	
				2015	\$36.05	
				2014	(\$0.02)	
				2013	\$0.78	
				2012	\$0.95	
				2011	\$0.96	
				2010	\$0.49	
				2009	\$0.38	
				2007	\$0.03	
				2005	\$0.07	
				2002	\$0.94	
				1996	\$0.02	
		67-6740-27103	Refund Interest Revenue	2019	(\$2.47)	
				Fund Total	\$1,439.89	
				District Total	\$1,439.89	
				Totals by Year: 2019	(\$2.47)	
				2018	\$869.31	
				2017		
				2016	\$180.71	
				2015	\$180.03	
				2014	(\$0.47)	
				2013	\$2.69	
				2013	\$2.09	
				2011	\$2.71	
				2010	\$1.26	
				2009	\$0.95	
				2007	\$0.07	
				2005	\$0.14	
				2002	\$1.72	
				1996	\$0.03	



LANE COUNTY

Fund Revenue Distribution For Period From 06-16-2019 To 06-30-2019

OREGON	_	<u> </u>	1011 00 10 2013 10 00 30 2013			
District	Fund	Account	Description		Year	Period Revenue
SHANG	RI LA WA	ATER DISTRICT				
	67-6900	SHANGRI LA WATER DISTRICT				
		67-6900-27101	Revenue		2018	\$45.36
					2017	\$9.78
					2016	\$8.36
					2015	\$7.77
					2014	(\$0.03)
					2013	\$0.09
					2012	\$0.11
					2011	\$0.09
					2010	\$0.04
		67-6900-27102	Interest Revenue		2018	\$1.13
					2017	\$1.02
					2016	\$1.44
					2015	\$1.96
					2013	\$0.04
					2012	\$0.05
					2011	\$0.05
					2010	\$0.03
		67-6900-27103	Refund Interest Revenue		2019	(\$0.13)
				Fund	d Total:	\$77.16
				District Total:		\$77.16
				Totals by Year:	2019	(\$0.13)
					2018	\$46.49
					2017	\$10.80
					2016	\$9.80
					2015	\$9.73
					2014	(\$0.03)
					2013	\$0.13
					2012	\$0.16
					2012	\$0.14
					2011	ψ0.14

\$0.07

2010



District	Fund	Account	Description		Year	Period Revenue
				Repor	rt Total:	\$840,225.10
			Totals b	y Year:	2019	\$18,175.16
				-	2018	\$474,991.56
					2017	\$115,850.92
					2016	\$109,110.36
					2015	\$113,663.24
					2014	(\$265.76)
					2013	\$1,809.57
					2012	\$1,952.27
					2011	\$1,870.44
					2010	\$975.08
					2009	\$724.92
					2007	\$50.00
					2005	\$100.00
					2002	\$1,200,00

(End of Report)

1996

\$17.34